Performance & Quality Improvement (PQI) Report

Data for week ended Sunday, February 25, 2024



Mission

Improving safety, permanency and well-being for all children in Polk, Highlands, and Hardee Counties

Vision

To eliminate child abuse and neglect in Polk, Highlands, and Hardee Counties











Community Based Care Lead Agency Scorecard

FY 23-24, Quarter 2 Performance



.

Scorecard Performance Table 1. Rate of Abuse per 100,000 days while in foster not neglected or not neglecte													
Part	CBC Lead Agency Scorecard Performance Table		Saf	ety		Permanency				Well-Being			
Standard S. 95.0% 95.0% 95.5% 95.5% 95.5% 95.5% 95.5% 95.5% 95.0	Measures	per 100,000 days while in foster	children who are not neglected or abused during in-	are not neglected or abused after closure of	supervision who are seen every 30	foster care to a permanent home within 12 months	achieving permanency in 12 months for children in foster care 12 to	not re-enter foster care within 12 months of moving to a permanent	placement moves per 1,000 days in	of-home care who have received medical services in the	out-of-home care who received dental services within the last 7	in foster care at age 18 that have completed or are enrolled in secondary	placed with all of their siblings who are in out
Reporting Period 09/09/23 bit 09/39/23 09/09/23 bit 09/23/23 09/09	Quarterly Scheduled FSFN Listing Report #	1272	1156	1157	1158	1159	1160	1162	1161	1163	1164	1165	1166
Report Period Confidence	Standard	8.5	95.0%	95.0%	99.5%	40.5%	43.6%	91.7%	4.12	95.0%	95.0%	80.0%	65.0%
ChildNet-Broward 6.90 95.72% 98.19% 99.76% 33.74% 57.84% 86.52% 4.79 96.91% 92.55% 71.43% 67.32% ChildNet-Palm Beach 8.07 96.43% 96.66% 99.71% 35.12% 59.20% 95.60% 4.19 95.12% 89.59% 90.70% 62.42% Childrens Network of SW Florida 4.36 97.00% 97.81% 99.81% 34.37% 59.66% 92.25% 6.19 98.62% 97.74% 95.00% 60.73% Childrens Network-Hillsborough 8.60 97.63% 94.99% 99.18% 23.11% 33.58% 88.07% 8.66 93.79% 76.36% 69.09% 54.78% Citrus Health Network 6.00 95.75% 99.83% 24.12% 50.61% 92.19% 4.37 97.11% 95.69% 88.24% 60.98% Communities Connected for Kids 9.64 94.17% 97.00% 99.91% 36.93% 70.18% 91.78% 3.64 98.47% 95.65% 73.91% 72.97% 50.57% 81.03% 3.74 97.82% 82.93% 96.67% 56.58% Embrace Families 9.16 94.67% 97.47% 98.70% 27.42% 83.16% 99.83% 27.03% 65.38% 86.66 39.79% 73.91% 53.61% 79.73% 54.14% 56.54 96.35% 99.63% 99.83% 27.03% 65.38% 86.66% 3.95 100.00% 97.22% 87.50% 33.33% 54.48% 54.74% 56.36 83.37% 55.10% 63.64% 58.12% 54.25% 56.60 99.43% 99.43% 99.65% 99.83% 22.65% 48.71% 91.12% 63.66 83.37% 55.10% 63.64% 54.74% 54.25% 54.25% 54.25% 56.25%	Reporting Period						01/01/23	1 ' '		12/31/23	12/31/23		12/31/23
Childret-Palm Beach 8.07 96.43% 96.66% 99.71% 35.12% 59.20% 95.60% 4.19 95.12% 89.59% 90.70% 62.42% Childrens Network of SW Florida 4.36 97.00% 97.81% 99.81% 34.37% 59.66% 92.25% 6.19 98.62% 97.74% 95.00% 60.73% Childrens Network-Hillsborough 8.60 97.63% 94.99% 99.18% 23.11% 33.58% 88.07% 8.66 93.79% 76.36% 69.09% 54.78% Citrus Health Network 6.00 95.75% 98.36% 99.63% 24.12% 50.61% 92.19% 4.37 97.11% 95.69% 88.24% 60.98% Communities Connected for Kids 9.64 94.17% 97.00% 99.91% 36.93% 70.18% 91.78% 3.64 98.47% 95.65% 73.91% 72.79% Community Partnership for Children 6.02 97.44% 96.67% 99.88% 27.07% 50.57% 81.03% 3.74 97.82% 82.93% 96.67% 55.85% Family Integrity Program 0.00 98.45% 97.47% 98.70% 27.42% 38.16% 90.82% 62.1 80.17% 53.61% 79.73% 54.14% Family Support Services of North Fla 6.54 96.35% 96.72% 99.83% 27.03% 65.33% 83.36% 33.55 100.00% 97.22% 87.50% 33.33% Family Support Services of North Fla 6.54 96.35% 96.75% 99.83% 27.03% 65.33% 88.36% 99.44% 5.43 95.10% 82.85% 90.48% 54.74% FSS Suncast 5.66 96.72% 97.10% 99.92% 28.68% 48.71% 91.12% 6.36 83.37% 55.10% 63.64% 58.12% Meartland for Children 8.55 99.90% 99.91% 12.66% 60.98% 92.59% 3.00 99.48% 75.50% 83.78% 63.66% 63.37% 83.78% 63.66% 60.98% 99.91% 12.66% 60.98% 92.59% 3.00 94.87% 76.85% 55.56% 57.55% 75.55% 99.95% 22.00% 49.86% 57.73% 93.33% 6.19 96.61% 65.87% 68.18% 50.66% 57.78% 99.65% 57.73% 99.80% 33.30% 80.06% 6.15 97.02% 86.41% 84.65% 57.75% 99.55% 57.75% 99.95% 57.73% 99.33% 6.19 96.61% 65.87% 68.18% 50.66% 57.75%	Brevard Family Partnership	11.22	95.40%	94.59%	99.75%	28.00%	57.66%	87.16%	5.50	96.60%	87.87%	81.48%	61.68%
Childrens Network of SW Florida 4.36 97.00% 97.81% 99.81% 34.37% 59.66% 92.25% 6.19 98.62% 97.74% 95.00% 60.73% Childrens Network Hillsborough 8.60 97.63% 94.99% 99.18% 23.11% 33.58% 88.07% 88.07% 88.66 93.79% 76.36% 69.99% 54.78% Communities Connected for Kids 9.64 94.17% 97.00% 99.91% 36.93% 70.18% 91.78% 3.64 98.47% 95.65% 73.91% 72.97% Community Partnership for Children 6.02 97.44% 96.67% 99.88% 27.07% 50.57% 81.03% 3.74 97.82% 82.93% 96.67% 56.58% Embrace Families 9.16 94.67% 97.47% 98.70% 27.42% 38.16% 99.82% 6.21 80.17% 53.61% 79.73% 54.14% Family Integrity Frogram 0.00 98.45% 96.72% 99.83% 27.03% 65.38% 88.36% 3.95 100.00% 97.22% 87.50% 33.33% Family Support Services of North Fla 6.54 96.35% 96.76% 99.82% 28.68% 48.71% 91.12% 6.36 83.37% 55.10% 63.64% 54.79% 54.79% 54.79% 54.79% 55.81% Neartland for Children 8.55 93.90% 96.91% 99.93% 28.61% 46.48% 92.43% 4.08 97.94% 93.22% 86.84% 54.79% 63.68% 59.79% 57.58% NWF Health Network - West 12.18 99.48% 99.58% 99.99% 28.49% 99.99% 40.08% 54.75% 99.83% 99.80% 9	ChildNet-Broward	6.90	95.72%	98.19%	99.76%	33.74%	57.84%	86.52%	4.79	96.91%	92.55%	71.43%	67.32%
Childrens Network-Hillsborough 8.60 97.63% 94.99% 99.18% 23.11% 33.58% 88.07% 8.66 93.79% 76.36% 69.09% 54.78% Citrus Health Network 6.00 95.75% 98.36% 99.63% 24.12% 50.61% 92.19% 4.37 97.11% 95.69% 88.24% 60.98% Communities Connected for Kids 9.64 94.17% 97.00% 99.91% 36.93% 70.18% 91.78% 3.64 98.47% 95.65% 73.91% 72.97% Community Partnership for Children 6.02 97.44% 96.67% 99.88% 27.07% 50.57% 81.03% 3.74 97.82% 82.93% 96.67% 56.58% Embrace Families 9.16 94.67% 97.47% 98.70% 27.42% 38.16% 90.82% 6.21 80.17% 53.61% 79.73% 54.14% Family Integrity Program 0.00 98.45% 96.72% 99.83% 27.03% 65.38% 86.36% 3.95 100.00% 97.22% 87.50% 33.33% Family Support Services of North Fla 6.54 96.35% 96.76% 99.65% 23.12% 49.45% 94.44% 5.43 95.10% 82.85% 90.48% 54.74% FSS Suncoast 5.66 96.72% 97.11% 99.42% 28.68% 48.71% 91.12% 6.36 83.37% 55.10% 63.64% 58.12% Meartland for Children 8.55 93.90% 96.91% 99.93% 28.61% 46.48% 92.43% 40.88 97.94% 93.22% 86.84% 54.79% Kids First of Florida, Inc. 5.93 96.10% 97.71% 97.32% 24.65% 34.68% 93.36% 82.6 86.05% 63.37% 83.78% 63.68% NWF Health Network - East 7.44 96.67% 99.93% 99.99% 33.33% 53.08% 89.06% 6.15 97.02% 86.41% 84.62% 50.26% NWF Health Network - West 12.18 94.18% 99.87% 99.99% 33.33% 53.08% 89.06% 6.15 97.02% 86.41% 84.62% 50.26% NWF Health Network - West 12.18 94.18% 99.587% 99.97% 28.49% 57.73% 93.33% 6.19 96.42% 83.33% 91.43% 57.65% S1.26% S1.	ChildNet-Palm Beach	8.07	96.43%	96.66%	99.71%	35.12%	59.20%	95.60%	4.19	95.12%	89.59%	90.70%	62.42%
Citrus Health Network 6.00 95.75% 98.36% 99.63% 24.12% 50.61% 92.19% 4.37 97.11% 95.69% 88.24% 60.98% Communities Connected for Kids 9.64 94.17% 97.00% 99.91% 36.93% 70.18% 91.78% 3.64 98.47% 95.65% 73.91% 72.97% Community Partnership for Children 6.02 97.44% 96.67% 99.88% 27.07% 50.57% 81.03% 3.74 97.82% 82.93% 96.67% 56.58% Embrace Families 9.16 94.67% 97.47% 98.70% 27.42% 38.16% 90.82% 6.21 80.17% 53.61% 79.73% 54.14% Family Integrity Program 0.00 98.45% 96.72% 99.83% 27.03% 65.38% 86.36% 3.95 100.00% 97.22% 37.50% 33.33% Family Support Services of North Fla 6.54 96.35% 96.76% 99.65% 23.12% 49.45% 94.44% 5.43 95.10% 82.85% 90.48% 54.74% FSS Suncoast 5.66 96.72% 97.10% 99.42% 28.68% 48.71% 91.12% 6.36 83.37% 55.10% 63.64% 58.12% Heartland for Children 8.55 93.90% 96.91% 99.83% 28.61% 46.48% 92.43% 4.08 97.94% 93.22% 86.84% 54.79% Kids Central, Inc 5.93 96.10% 97.71% 97.32% 24.65% 34.68% 93.36% 8.26 86.05% 63.37% 83.78% 63.68% 13.95 NWF Health Network - East 7.44 96.67% 96.93% 99.99% 28.49% 57.73% 93.33% 6.19 96.42% 83.33% 91.43% 57.65% Partnership for Strong Families 8.49 96.53% 98.10% 99.97% 28.49% 57.73% 93.33% 6.19 96.42% 83.33% 91.43% 57.65% 57.55% S4.55% 92.15% 4.88 97.42% 85.48% 64.52% 66.46% 58.55% 53.56% 58.55%	Childrens Network of SW Florida	4.36	97.00%	97.81%	99.81%	34.37%	59.66%	92.25%	6.19	98.62%	97.74%	95.00%	60.73%
Communities Connected for Kids 9.64 94.17% 97.00% 99.91% 36.93% 70.18% 91.78% 3.64 98.47% 95.65% 73.91% 72.97% Community Partnership for Children 6.02 97.44% 96.67% 99.88% 27.07% 50.57% 81.03% 3.74 97.82% 82.93% 96.67% 56.58% Embrace Families 9.16 94.67% 97.47% 98.70% 27.42% 38.16% 90.82% 6.21 80.17% 53.61% 79.73% 54.14% Family Integrity Program 0.00 98.45% 96.72% 99.83% 27.03% 65.38% 86.36% 3.95 100.00% 97.22% 87.50% 33.33% Family Support Services of North Fia 6.54 96.35% 96.76% 99.65% 23.12% 49.45% 94.44% 5.43 95.10% 82.85% 90.48% 54.74% FSS Suncoast 5.66 96.72% 97.10% 99.42% 28.68% 48.71% 91.12% 66.36 83.37% 55.10% 63.64% 58.12% Meartland for Children 8.55 93.90% 96.91% 99.83% 28.61% 46.48% 92.43% 4.08 97.94% 93.22% 86.84% 54.79% Kids Central, Inc. 5.93 96.10% 97.71% 97.32% 24.65% 34.68% 93.36% 8.26 86.05% 63.37% 83.78% 63.68% Kids First of Florida, Inc. 1.32 99.54% 99.49% 99.91% 12.66% 60.98% 92.59% 3.00 94.87% 76.85% 55.56% 57.58% NWF Health Network - East 7.44 96.67% 96.93% 99.80% 33.33% 53.08% 89.06% 6.15 97.02% 86.41% 84.62% 50.26% NWF Health Network - West 12.18 94.18% 95.87% 99.79% 28.49% 57.73% 93.33% 6.19 96.42% 83.33% 91.43% 57.65% Partnership for Strong Families 8.49 96.53% 98.10% 99.66% 22.20% 49.26% 94.57% 7.78 96.11% 65.87% 68.18% 50.46% Safe Children Coalition 5.87 97.38% 95.96% 99.47% 40.08% 54.55% 92.15% 4.88 97.42% 85.48% 64.52% 66.46% Statewide 7.47 96.14% 96.85% 98.92% 29.99% 48.56% 91.07% 5.81 92.58% 78.32% 80.95% 58.35%	Childrens Network-Hillsborough	8.60	97.63%	94.99%	99.18%	23.11%	33.58%	88.07%	8.66	93.79%	76.36%	69.09%	54.78%
Community Partnership for Children 6.02 97.44% 96.67% 99.88% 27.07% 50.57% 81.03% 3.74 97.82% 82.93% 96.67% 56.58% 56.58% Embrace Families 9.16 94.67% 97.47% 98.70% 27.42% 38.16% 90.82% 6.21 80.17% 53.61% 79.73% 54.14% Family Integrity Program 0.00 98.45% 96.72% 99.83% 27.03% 65.38% 86.36% 3.95 100.00% 97.22% 87.50% 33.33% Family Support Services of North Fla 6.54 96.35% 96.76% 99.65% 23.12% 49.45% 94.44% 5.43 95.10% 82.85% 90.48% 54.74% FSS Suncoast 5.66 96.72% 97.10% 99.42% 28.68% 48.71% 91.12% 6.36 83.37% 55.10% 63.64% 58.12% Heartland for Children 8.55 93.90% 96.91% 99.83% 28.61% 46.48% 92.43% 4.08 97.94% 93.22% 86.84% 54.79% Kids Central, Inc. 5.93 96.10% 97.71% 97.32% 24.65% 34.68% 93.36% 8.26 86.05% 63.37% 83.78% 63.68% Kids First of Florida, Inc. 1.32 99.54% 99.49% 99.91% 12.66% 60.98% 92.59% 3.00 94.87% 76.85% 55.56% 57.58% NWF Health Network - East 7.44 96.67% 96.93% 99.80% 33.33% 53.08% 89.06% 6.15 97.02% 86.41% 84.62% 50.26% NWF Health Network - West 12.18 94.18% 95.87% 99.79% 28.49% 57.73% 93.33% 6.19 96.42% 83.33% 91.43% 57.65% Partnership for Strong Families 8.49 96.53% 98.10% 99.66% 22.20% 49.26% 94.57% 7.78 96.11% 65.87% 68.18% 50.46% 54.52% 66.46% 54.52% 6	Citrus Health Network	6.00	95.75%	98.36%	99.63%	24.12%	50.61%	92.19%	4.37	97.11%	95.69%	88.24%	60.98%
Embrace Families 9.16 94.67% 97.47% 98.70% 27.42% 38.16% 90.82% 6.21 80.17% 53.61% 79.73% 54.14% Family Integrity Program 0.00 98.45% 96.72% 99.83% 27.03% 65.38% 86.36% 3.95 100.00% 97.22% 87.50% 33.33% Family Support Services of North Fla 6.54 96.35% 96.76% 99.65% 23.12% 49.45% 94.44% 5.43 95.10% 82.85% 90.48% 54.74% FSS Suncoast 5.66 96.72% 97.10% 99.42% 28.68% 48.71% 91.12% 6.36 83.37% 55.10% 63.64% 58.12% Heartland for Children 8.55 93.90% 96.91% 99.83% 28.61% 46.48% 92.43% 4.08 97.94% 93.22% 86.84% 54.79% Kids Central, Inc 5.93 96.10% 97.71% 97.32% 24.65% 34.68% 93.36% 8.26 86.05% 63.37% 83.78% 63.68% Kids First of Florida, Inc 1.32 99.54% 99.49% 99.91% 12.66% 60.98% 92.59% 3.00 94.87% 76.85% 55.56% 57.58% NWF Health Network - East 7.44 96.67% 96.93% 99.80% 33.33% 53.08% 89.06% 6.15 97.02% 86.41% 84.62% 50.26% NWF Health Network - West 12.18 94.18% 95.87% 99.79% 28.49% 57.73% 93.33% 6.19 96.42% 83.33% 91.43% 57.65% S4fe Children Coalition 5.87 97.38% 95.96% 99.47% 40.08% 54.55% 92.15% 4.88 97.42% 85.48% 64.52% 66.46% 58.35% 55.46% 58.35% 58.35%	Communities Connected for Kids	9.64	94.17%	97.00%	99.91%	36.93%	70.18%	91.78%	3.64	98.47%	95.65%	73.91%	72.97%
Family Integrity Program 0.00 98.45% 96.72% 99.83% 27.03% 65.38% 86.36% 3.95 100.00% 97.22% 87.50% 33.33% Family Support Services of North Fila 6.54 96.35% 96.76% 99.65% 23.12% 49.45% 94.44% 5.43 95.10% 82.85% 90.48% 54.74% 55.50% 55.10% 63.64% 58.12% 49.45% 94.44% 5.43 95.10% 82.85% 90.48% 54.74% 63.66% 63.37% 55.10% 63.64% 58.12% 63.66% 63.37% 63.64% 58.12% 63.66% 63.37% 63.64% 54.79% 63.66% 63.37% 63.64% 54.79% 63.66% 63.37% 63.66% 63.37% 63.66% 63.68% 63.68% 63.37% 63.66% 63.68% 63.68% 63.68% 63.68% 63.37% 63.66% 63.68% 63.6	Community Partnership for Children	6.02	97.44%	96.67%	99.88%	27.07%	50.57%	81.03%	3.74	97.82%	82.93%	96.67%	56.58%
Family Support Services of North Fla 6.54 96.35% 96.76% 99.65% 23.12% 49.45% 94.44% 5.43 95.10% 82.85% 90.48% 54.74% 55.20% 63.64% 55.10% 63.64% 63.68% 63.78% 63.6	Embrace Families	9.16	94.67%	97.47%	98.70%	27.42%	38.16%	90.82%	6.21	80.17%	53.61%	79.73%	54.14%
FSS Suncoast 5.66 96.72% 97.10% 99.42% 28.68% 48.71% 91.12% 6.36 83.37% 55.10% 63.64% 58.12% Heartland for Children 8.55 93.90% 96.91% 99.83% 28.61% 46.48% 92.43% 4.08 97.94% 93.22% 86.84% 54.79% Kids Central, Inc. 5.93 96.10% 97.71% 97.32% 24.65% 34.68% 93.36% 8.26 86.05% 63.37% 83.78% 63.68% Kids First of Florida, Inc. 1.32 99.54% 99.49% 99.91% 12.66% 60.98% 92.59% 3.00 94.87% 76.85% 55.56% 57.58% NWF Health Network - East 7.44 96.67% 96.93% 99.80% 33.33% 53.08% 89.06% 6.15 97.02% 86.41% 84.62% 50.26% NWF Health Network - West 12.18 94.18% 95.87% 99.79% 28.49% 57.73% 93.33% 6.19 96.42% 83.33% 91.43% 57.65% Partnership for Strong Families 8.49 96.53% 98.10% 99.66% 22.20% 49.26% 94.57% 7.78 96.11% 65.87% 68.18% 50.46% Safe Children Coalition 5.87 97.38% 95.96% 99.47% 40.08% 54.55% 92.15% 4.88 97.42% 85.48% 64.52% 66.46% Statewide 7.47 96.14% 96.85% 98.92% 29.09% 48.56% 91.07% 5.81 92.58% 78.32% 80.95% 58.35%	Family Integrity Program	0.00	98.45%	96.72%	99.83%	27.03%	65.38%	86.36%	3.95	100.00%	97.22%	87.50%	33.33%
Heartland for Children 8.55 93.90% 96.91% 99.83% 28.61% 46.48% 92.43% 4.08 97.94% 93.22% 86.84% 54.79% Kids Central, Inc. 5.93 96.10% 97.71% 97.32% 24.65% 34.68% 93.36% 8.26 86.05% 63.37% 83.78% 63.68% Kids First of Florida, Inc. 1.32 99.54% 99.49% 99.91% 12.66% 60.98% 92.59% 3.00 94.87% 76.85% 55.56% 57.58% NWF Health Network - East 7.44 96.67% 96.93% 99.80% 33.33% 53.08% 89.06% 6.15 97.02% 86.41% 84.62% 50.26% NWF Health Network - West 12.18 94.18% 95.87% 99.79% 28.49% 57.73% 93.33% 6.19 96.42% 83.33% 91.43% 57.65% Partnership for Strong Families 8.49 96.53% 98.10% 99.66% 22.20% 49.26% 94.57% 7.78 96.11% 65.87% 68.18%	Family Support Services of North Fla	6.54	96.35%	96.76%	99.65%	23.12%	49.45%	94.44%	5.43	95.10%	82.85%	90.48%	54.74%
Kids Central, Inc. 5.93 96.10% 97.71% 97.32% 24.65% 34.68% 93.36% 8.26 86.05% 63.37% 83.78% 63.68% Kids First of Florida, Inc. 1.32 99.54% 99.49% 99.91% 12.66% 60.98% 92.59% 3.00 94.87% 76.85% 55.56% 57.58% NWF Health Network - East 7.44 96.67% 96.93% 99.80% 33.33% 53.08% 89.06% 6.15 97.02% 86.41% 84.62% 50.26% NWF Health Network - West 12.18 94.18% 95.87% 99.79% 28.49% 57.73% 93.33% 6.19 96.42% 83.33% 91.43% 57.65% Partnership for Strong Families 8.49 96.53% 98.10% 99.66% 22.20% 49.26% 94.57% 7.78 96.11% 65.87% 68.18% 50.46% Safe Children Coalition 5.87 97.38% 95.96% 99.47% 40.08% 54.55% 92.15% 4.88 97.42% 85.48% 64.52% 66.46% Statewide 7.47 96.14% 96.85%	FSS Suncoast	5.66	96.72%	97.10%	99.42%	28.68%	48.71%	91.12%	6.36	83.37%	55.10%	63.64%	58.12%
Kids First of Florida, Inc. 1.32 99.54% 99.49% 99.91% 12.66% 60.98% 92.59% 3.00 94.87% 76.85% 55.56% 57.58% NWF Health Network - East 7.44 96.67% 96.93% 99.80% 33.33% 53.08% 89.06% 6.15 97.02% 86.41% 84.62% 50.26% NWF Health Network - West 12.18 94.18% 95.87% 99.79% 28.49% 57.73% 93.33% 6.19 96.42% 83.33% 91.43% 57.65% Partnership for Strong Families 8.49 96.53% 98.10% 99.66% 22.20% 49.26% 94.57% 7.78 96.11% 65.87% 68.18% 50.46% Safe Children Coalition 5.87 97.38% 95.96% 99.47% 40.08% 54.55% 92.15% 4.88 97.42% 85.48% 64.52% 66.46% Statewide 7.47 96.14% 96.85% 98.92% 29.09% 48.56% 91.07% 5.81 92.58% 78.32% 80.95% 58.35%	Heartland for Children	8.55	93.90%	96.91%	99.83%	28.61%	46.48%	92.43%	4.08	97.94%	93.22%	86.84%	54.79%
NWF Health Network - East 7.44 96.67% 96.93% 99.80% 33.33% 53.08% 89.06% 6.15 97.02% 86.41% 84.62% 50.26% NWF Health Network - West 12.18 94.18% 95.87% 99.79% 28.49% 57.73% 93.33% 6.19 96.42% 83.33% 91.43% 57.65% Partnership for Strong Families 8.49 96.53% 98.10% 99.66% 22.20% 49.26% 94.57% 7.78 96.11% 65.87% 68.18% 50.46% Safe Children Coalition 5.87 97.38% 95.96% 99.47% 40.08% 54.55% 92.15% 4.88 97.42% 85.48% 64.52% 66.46% Statewide 7.47 96.14% 96.85% 98.92% 29.09% 48.56% 91.07% 5.81 92.58% 78.32% 80.95% 58.35%	Kids Central, Inc.	5.93	96.10%	97.71%	97.32%	24.65%	34.68%	93.36%	8.26	86.05%	63.37%	83.78%	63.68%
NWF Health Network - West 12.18 94.18% 95.87% 99.79% 28.49% 57.73% 93.33% 6.19 96.42% 83.33% 91.43% 57.65% Partnership for Strong Families 8.49 96.53% 98.10% 99.66% 22.20% 49.26% 94.57% 7.78 96.11% 65.87% 68.18% 50.46% Safe Children Coalition 5.87 97.38% 95.96% 99.47% 40.08% 54.55% 92.15% 4.88 97.42% 85.48% 64.52% 66.46% Statewide 7.47 96.14% 96.85% 98.92% 29.09% 48.56% 91.07% 5.81 92.58% 78.32% 80.95% 58.35%	Kids First of Florida, Inc.	1.32	99.54%	99.49%	99.91%	12.66%	60.98%	92.59%	3.00	94.87%	76.85%	55.56%	57.58%
Partnership for Strong Families 8.49 96.53% 98.10% 99.66% 22.20% 49.26% 94.57% 7.78 96.11% 65.87% 68.18% 50.46% Safe Children Coalition 5.87 97.38% 95.96% 99.47% 40.08% 54.55% 92.15% 4.88 97.42% 85.48% 64.52% 66.46% Statewide 7.47 96.14% 96.85% 98.92% 29.09% 48.56% 91.07% 5.81 92.58% 78.32% 80.95% 58.35%	NWF Health Network - East	7.44	96.67%	96.93%	99.80%	33.33%	53.08%	89.06%	6.15	97.02%	86.41%	84.62%	50.26%
Safe Children Coalition 5.87 97.38% 95.96% 99.47% 40.08% 54.55% 92.15% 4.88 97.42% 85.48% 64.52% 66.46% Statewide 7.47 96.14% 96.85% 98.92% 29.09% 48.56% 91.07% 5.81 92.58% 78.32% 80.95% 58.35%	NWF Health Network - West	12.18	94.18%	95.87%	99.79%	28.49%	57.73%	93.33%	6.19	96.42%	83.33%	91.43%	57.65%
Statewide 7.47 96.14% 96.85% 98.92% 29.09% 48.56% 91.07% 5.81 92.58% 78.32% 80.95% 58.35%	Partnership for Strong Families	8.49	96.53%	98.10%	99.66%	22.20%	49.26%	94.57%	7.78	96.11%	65.87%	68.18%	50.46%
	Safe Children Coalition	5.87	97.38%	95.96%	99.47%	40.08%	54.55%	92.15%	4.88	97.42%	85.48%	64.52%	66.46%
Red Zone 8.85 92.9% 92.9% 98.9% 36.3% 39.2% 90.8% 4.54 89.9% 89.9% 69.9% 60.0%	Statewide	7.47	96.14%	96.85%	98.92%	29.09%	48.56%	91.07%	5.81	92.58%	78.32%	80.95%	58.35%
	Red Zone	8.85	92.9%	92.9%	98.9%	36.3%	39.2%	90.8%	4.54	89.9%	89.9%	69.9%	60.0%

Current Month

Scorecard Measure #4 - Children Under Supervision Who **Are Seen Every Thirty Days**

February 2024 as of 02/25/2024

Report Date Range: 02/01/2024 to 02/29/2024

Agency	# of Children <u>Not</u> seen in 30 days	% of Children seen timely
CHS	6	99.94% ⊁
LSF	5	99.92% ⊁
OHU	3	99.96% ⊁
NTF	1	99.18%
HFC	15	99.91% ⊁
Statewide		99.66% \chi

Source Monthly: "Children Under Supervision Who Are Seen Every Thirty Days - Report #1144"

Target of 99.5%

Prior Month

End

Scorecard Measure #4 - Children Under Supervision Who **Are Seen Every Thirty Days** January 2024 as of 02/08/2024

Report Date Range: 01/01/2024 to 01/31/2024

Agency	# of Children <u>Not</u> seen in 30 days	% of Children seen timely
CHS	3	99.98% ⊁
LSF	5	99.62% 🌟
OHU	6	99.89% 🗡
NTF	1	99.94% 🗡
HFC	15	99.84% 🌟
Statewide		99.60% 🔭

Source Monthly: "Children Under Supervision Who Are Seen Every Thirty Days - Report #1144"

Target of 99.5%

.

Current Month

Birth Parent Contact Completed February 2024 as of 02/25/2024 (Point in Time) Mom % Dad % # Moms # Moms # Dads # Dads **AGENCY** Completed Required Completed Completed Required Completed CHS 202 82 40.6% 134 44 32.8% LSF 209 131 62.7% 154 60 39.0% OHU 181 117 64.6% 129 51 39.5% **TOTAL** 330 55.7% 155 592 417 37.2%

Criteria: Childen in Out-of-Home Care w/goal of reunification

Source: Daily Ad Hoc Birth Parent Contact FSFN

- ➤ Mother Contact, Target is 70% or above
- Father Contact, Target is 50% or above

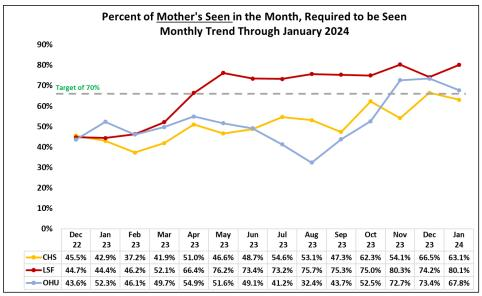
CMO Referrals for Fatherhood Engagement Referrals to Neighbor to Families Data as of February 11, 2023

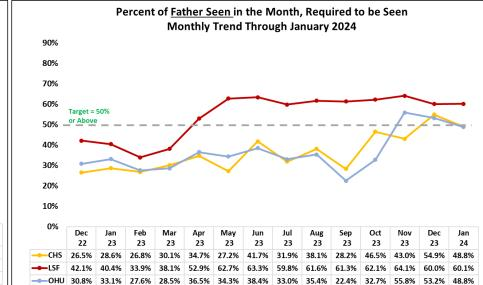
NEIGHBOR
TO FAMILY
Foster are that keeps siblings together
An accredited, evidence-based program

				and the same program
Month of Referral	CHS	LSF	ОНИ	Grand Total
22/23 Q4	0	4	10	14
23/24 Q1	23	13	5	41
23/24 Q2	13	6	7	26
Jan 24	2	9	0	11
Total Referrals	38	28	12	78
Active Referrals	26	24	10	60

*Partial Month

<u>Source</u>: Neighbor to Families Manual Fatherhood Tracking Sheet





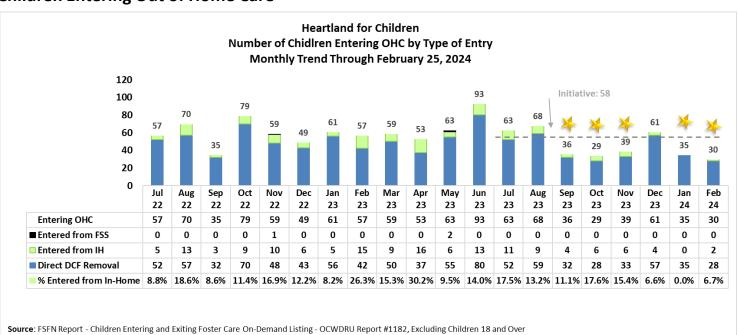
Case Transfer Staffing Data

Case Transfer Data For Fiscal Year 2023/24 - Data as of 02/25/2024



	JUL	AUG	SEPT	ост	NOV	DEC	JAN	FEB	23-24 Totals			-		18-19 Totals					JUL	AUG	SEPT	ост	NOV	DEC	JAN	FFB		-		-			17-18 Totals	-	
								Num	ber of C			rotais	Totals	Totals	Totals	Totals	Totals							N	ON-JI			OME SE		Totals	Totals	Totals	Totals	Totals	Totals
CHS	24	33	13	6	11	10	18	13	128	347	358	426	414	460	349	416	391	CHS	10	2	0	0	0	0	0	0	12	85	116	136	90	110	48	102	83
LSF	22	32	12	15	13	14	10	23	141	401	355	443	439	482	349	442	403	LSF	6	8	2	0	0	0	0	0	16	98	95	97	112	93	66	119	82
NTF	0	0	43	20	32	22	14	13	144	0	0	0	0	0	0	0	0	NTF	0	0	16	17	28	22	14	17	114	0	0	0	0	0	0	0	0
OHU Polk	10	4	2	12	3	7	1	14	53	141	147	162	177	196	253	426	388	OHU Polk	5	2	0	0	0	0	0	0	7	25	31	65	31	52	44	113	89
One Hope	34	52	31	23	33	36	40	17	266	439	503	550	518	548	527	586	358	One Hope	0	0	0	0	0	0	0	0	0	53	35	45	32	41	49	67	52
Total	90	121	101	76	92	89	83	80	732	1328	1363	1581	1548	1686	1478	1870	1540	Total	21	12	18	17	28	22	14	17	149	261	277	343	265	296	207	401	306
								Out	of Hom	e Care														(ocs /	ICPC (Courtes	y Super	vision						
CHS	11	30	13	6	9	6	13	11	99	229	200	220	240	262	226	253	230	CHS	0	0	0	0	0	0	0	0	0	0	0	0	0	0	2	1	28
LSF	13	23	8	12	9	13	6	14	98	237	188	267	253	291	218	259	218	LSF	0	0	0	0	0	0	0	0	0	0	0	2	0	0	0	2	40
OHU Polk	3	1	2	8	2	7	1	10	34	98	103	75	91	116	164	265	235	OHU Polk	0	0	0	0	0	0	0	0	0	0	0	0	0	0	0	1	29
One Hope	16	18	10	0	13	24	11	4	96	102	113	150	106	125	133	136	71	One Hope	16	30	20	22	19	12	29	12	160	270	338	351	360	363	313	355	217
Total	43	72	33	26	33	50	31	39	327	666	604	712	690	794	741	913	754	Total	16	30	20	22	19	12	29	12	160	270	338	353	360	363	315	359	314
,								IN - F	IOME JL	IDICIAL											Re	insta	temer	nt of P	rotec	tive S	ervices	Supervi	son (N	otice of	Hearin	gs)			
CHS	3	0	0	0	0	0	0	0	3	10	4	17	38	48	35	27	30	CHS	0	0	0	0	0	0	4	0	4	17	17	26	8	12	17	17	7
LSF	2	1	0	0	0	0	0	5	8	10	16	23	40	37	27	24	37	LSF	0	0	0	1	0	1	0	0	2	35	46	36	10	41	18	20	16
OHU Polk	0	0	0	0	1	0	0	0	1	0	2	10	40	20	20	29	11	OHU Polk	0	0	0	4	0	0	0	0	4	1	2	7	8	2	10	13	9
One Hope	0	4	1	0	1	0	0	0	6	6	6	4	8	11	24	22	8	One Hope	0	0	0	1	0	0	0	0	1	4	0	0	0	7	2	4	9
Total	5	5	1	0	2	0	0	5	18	27	28	54	126	116	106	102	86	Total	0	0	0	6	0	1	4	0	11	57	65	69	26	62	47	54	41

Children Entering Out of Home Care



Excluding aged 18+ and IL initial placements



Re-Entry into OHC Last 2 Weeks

			Removal Episo	Removal Episodes for Children with a Prior Reunification or Permanent Guardianship Removals entered into FSFN between 2/12/24 - 2/25/24								
Current Removal Case ID	Child Id	Current Agency	Prior Unit	Current Removal Date	Prior PG or Reunification Discharge Date	to Current Removal	Range Prior Discharge to Current Removal	SM07 Cohort	FSFN Entry Date			
101215510	102171266	LSF	141845-LSF	2/20/2024	12/12/2016	(months) ×	> 5.0 yrs	No	2/22/24			

Source: FSFN Data Warehouse Ad Hoc Report,

Scorecard Measures 7 – Children Who Do Not Re-Enter into OHC after Achieving Permanency

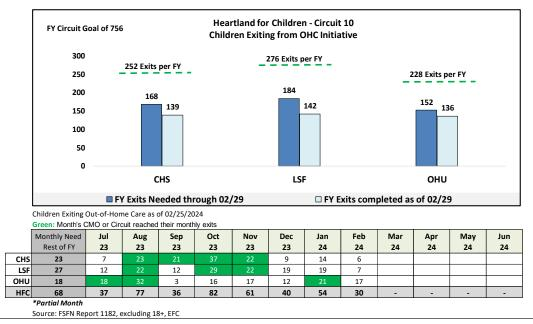
SM07 - Percent of children exiting care to a permanent home within 12 months of entering care - Target = 91.7% or Greater

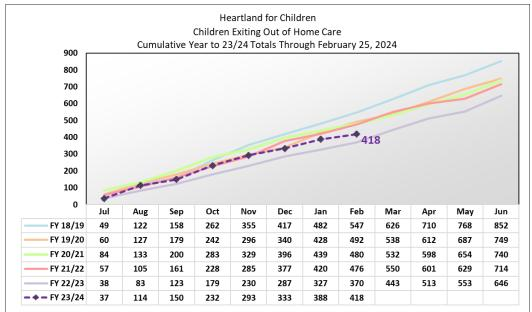
FY 23/24 Contract Measure

for	Children Who Do Not R Children Achieving Pe							
Agency	Maintained No Removal Episode	Total Children Permanency w/in 1 year	Percentage Permanency Maintained					
CHS	52	62	83.9%					
LSF	36	37	97.3%					
OHU	91	93	97.8%					
HFC Total	179	192	93.23%					
Statewide	Statewide 2,816 3,076 91.55%							
Source: Children Who Do Not Re-Enter Foster Care within Twelve (12) Months of Moving to a								

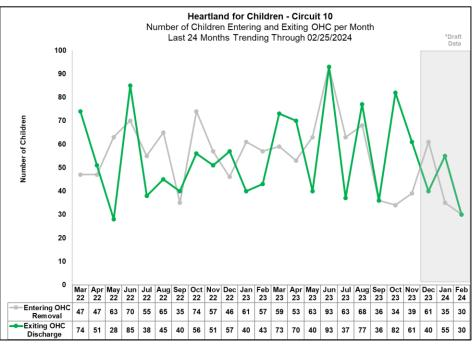
FY 23/24 as of 02/25/2024

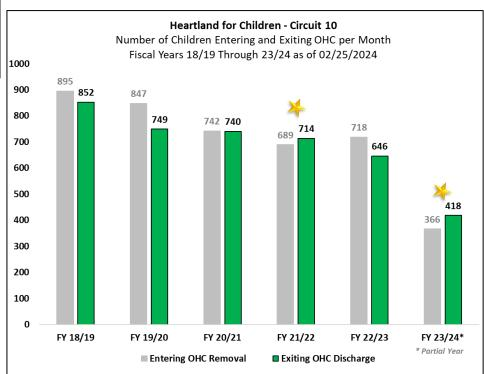
Permanent Home On-Demand Listing, Report #1100





The service of the se





Scorecard Measures 5 - Children Achieving Permanency within 12 Months (Fiscal Year 23/24)

Target = 40.5%

Percentage to reach Yellow = 36.5%

Heartland for Children

9

Scorecard Measure #5 - FY 23/24, Target 40.5%

Children Achieving Permanency within 0-12 Mths for Children Entering OHC July 2022 to June 2023

(as of 02/25/2024)

Percent Timely FY 22/23 (last FY) % Inc

	(43 01 02/23/20			FY 22/23		
Agency	Permanency within 12 mths	Total Children Entered OHC	Percent Timely Permanency	(last FY)	% Increa	
CHS	79	254	31.1%	27.8%	3.5	%
LSF	74	249	29.7%	18.8%	9.6	5%
OHU	73	232	31.5%	38.5%	9.9)%
HFC Total	226	735	30.75%	28.82%	7.6	5%
Statewide	2,678	10,161	26.36%	29.15%	6.9	1%

Source: Children Exiting OHC to a Permanent Home within Twelve Months of Entering Care #1119

*Permanency = adoption, permanent guardianship or reunification w/ parent

Scorecard Measure #5 -FY 2023 / 2024, Target 40.5% Children Achieving Permanency within 0-12 Mths For Children Entering OHC July 2022 - June 2023

Ву

Unit

Data as of :				
Agency / Unit	Permanency within 12 mths	Total Children Entered OHC	Percent Timely Permanency	% Increase Since 11/05
CHS	79	254	31.1%	3.5%
141832-CHSFL	0	5	0.0%	0.0%
141834-CHSFL	14	48	29.2%	13.8%
141846-CHSFL 🗡	35	72	48.6%	12.6%
141839-CHSFL	9	44	20.5%	5.0%
141835-CHSFL	0	23	0.0%	0.0%
141852-CHSFL 🦂	19	39	48.7%	3.0%
14-HFC-CHS ADMIN UNIT	> 1	1	100.0%	0.0%
LSF	74	249	29.7%	9.5%
141828-LSF	5	15	33.3%	8.3%
141827-LSF 🕌	17	37	45.9%	11.8%
141836-LSF 🔀	11	24	45.8%	32.9%
141845-LSF	12	36	33.3%	10.7%
141848-LSF	6	32	18.8%	1.6%
141849-LSF	7	44	15.9%	1.9%
141850-LSF	4	21	19.0%	14.2%
141929-LSF	12	38	31.6%	5.3%
14-HFC-LSF ADMIN UNIT	0	2	0.0%	0.0%
OHU	73	232	31.5%	9.9%
142853-OHU-HARDEE	2	47	4.3%	0.6%
142854-OHU-HIGHLANDS		3	100.0%	0.0%
142855-OHU-HIGHLANDS	17	45	37.8%	10.5%
140121-OHU-HIGHLANDS	3	8	37.5%	23.2%
142858 OHU-POLK 💥	18	36	50.0%	26.7%
142852-OHU-POLK	11	28	39.3%	11.3%
142856-OHU-POLK	19	65	29.2%	2.4%
HFC Total	226	735	30.7%	7.5%
Statewide	2,678	10,161	26.4%	6.9%
Source: Children Exiting OHC to	a Permanent Hom	e within Twelve Mo	nths of Enterina (are #1110

Source: Children Exiting OHC to a Permanent Home within Twelve Months of Entering Care #1119
*Permanency = adoption, permanent guardianship or reunification w/ parent

Permanency Measure for Children in Out-of-Home Care...

- More than 12 Months in OHC



- More than 24 Months in OHC

Scorecard Measures 6: Percent of children exiting care to a permanent home for children in care 12-23 months,

Target = 43.6%

SM06 - Percentage to reach Yellow = 39.4%

Children Achiev	Scorecard Measure #6 - FY 23/24, Target 43.6% Children Achieving Permanency within 12-23 Mths for Children in OHC 12-23 Months as of 07/01/23 (as of 02/25/2024)						
Agency	Permanency within 12-23 mths	Total Children LOS 12-23 mths	Percent Timely Permanency	(last FY)	% Increase Since 11/05		
CHS	32	105	30.5%	37.9%	14.1%		
LSF	36	108	33.3%	41.7%	16.8%		
OHU	34	99	34.3%	49.0%	10.1%		
HFC Total	HFC Total 102 312 32.7%				13.8%		
Statewide	1,800	5,429	33.2%	46.2%	16.7%		

Source: Children Achieving Permanency w/ 12 Months for children in OHC 12-23 Months #1138
*Permanency = adoption, permanent guardianship or reunification w/ parent

Statewide Measure: Percent of children exiting care to a permanent home for children in are 24 months or longer

Target = 30%

Children Achiev	ving Permanency on OHC 24+ Mont (as of 02/25/20	within 12 Mon hs as of 07/01/2	ths	Percent Timely FY 22/23	
Agency	Permanency within 12 months	Total Children in OHC 24+ Months	Percent Timely Permanency	(last FY)	% Increase Since 11/05
CHS	29	94	30.9%	51.4%	14.0%
LSF	30	128	23.4%	44.3%	10.9%
OHU	34	97	35.1%	42.0%	20.5%
HFC Total	93	319	29.2%	46.2%	14.7%
Statewide	1,726	5,511	31.32%	42.88%	15.8%

Source: Children Achieving Permanency w/ 12 Months for children in OHC 24 Months or Longer #1197
*Permanency = adoption, permanent guardianship or reunification w/ parent

Heartland for Children - DCF Circuit 10 **Adoption Finalizations for FY 23-24** 200 180 4th Quarter Target 160 140 **3rd Quarter Target** 120 100 2nd Quarter Target 80 60 1st Quarter Target 40 20

Dec-23

62.5

78

Jan-24

77.5

117

Feb-24

95

117

Mar-24

117

Apr-24

155

FY 2023-2024 Quarterly Adoption Target									
СМО	Q1	Q2	Q3	Q4					
CHS	11	11	11	11					
LSF	15	15	15	14					
OHU	13	13	13	13					
Cumulative Total	39	78	117	155					

Upcoming Finalization Dates

- March 13 & 20, 2024
- April 14 & 24, 2024
- May 22 & 29, 2024
- June 19 & 26, 2024

May-24

155

Jun-24

155

Source: HFC Adoption Database; Data-as-of: February 25, 2024

Jul-23

4

39

--- Finalized

Target

Aug-23

13.5

39

Adoption Finalizations FY 23-24 - <u>3rd Quarter</u> as of 02/25/2024					
СМО	Finalized Adoptions YTD	Quarter Target	Quarter Target Met		
CHS	25.5	22	115.9%		
LSF	19.5	30	65.0%		
OHU	17.5	26	67.3%		
Total	62.5	78	80.1%		

Sep-23

20.5

39

Oct-23

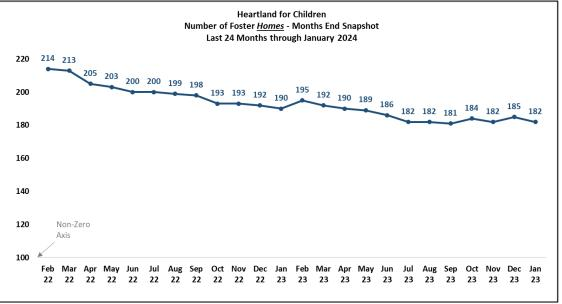
32.5

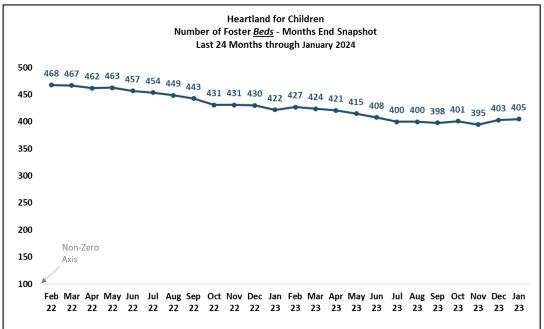
78

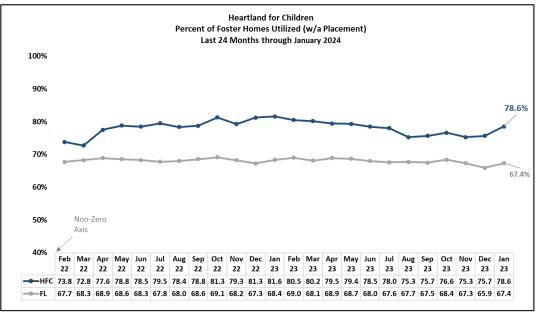
Nov-23

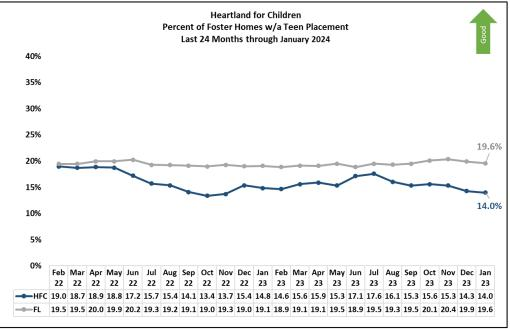
51

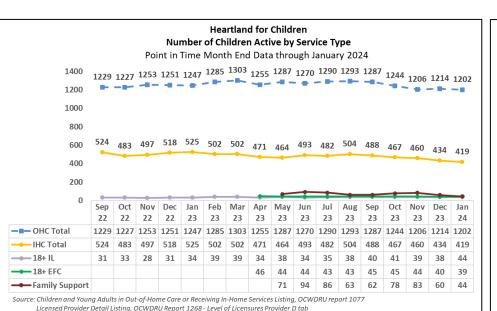
78

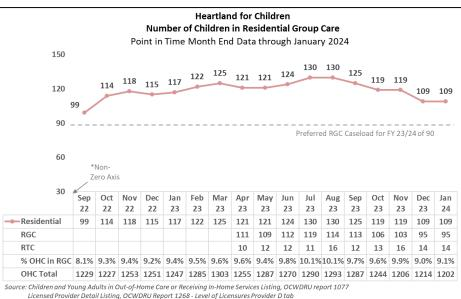


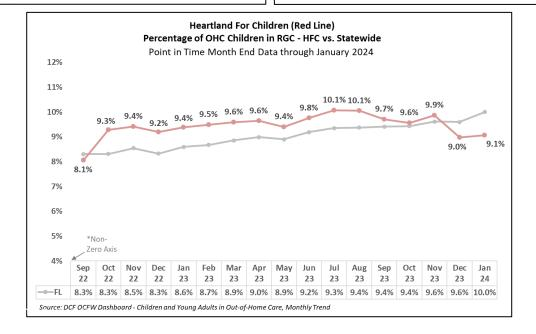


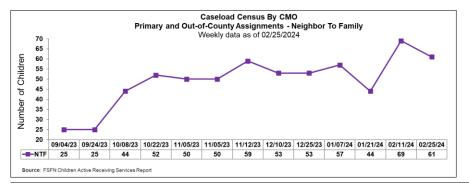




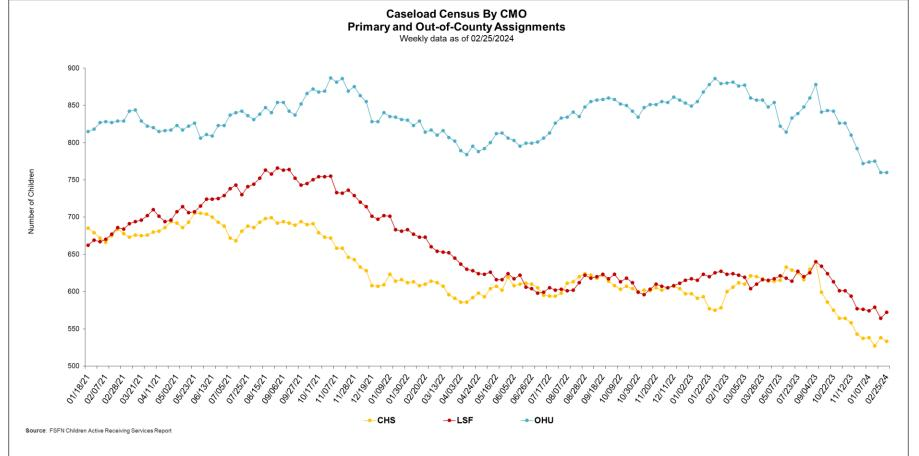








Number of Children by CMO						
		Last 6 Re	eporting Pe	eriods		
Agency	12/10/2023	12/25/2023	1/7/2024	1/21/2024	2/11/2024	2/25/2024
CHS	543	537	538	527	538	533
LSF	577	576	574	579	564	572
OHU Primary	560	551	555	557	546	545
OHU/OCS	232	221	219	218	214	215
OHU Total	792	772	774	775	760	760
NTF	53	53	57	44	69	61
HFC Total	2 022	1 966	1 939	1 944	1 931	1.929



Count of Case Managers Within a Caseload Range							
СМО	1-5 Children in Caseload	6-15 Children in Caseload	16-24 Children in Caseload	25-29 Children in Caseload	30+ Children in Caseload	Total Case Managers*	Avg # of Children per CM
CHS	0	9	8	7	1	25	27.2
LSF	1	7	20	2	0	30	22.4
OHU	4	5	12	5	7	33	25.8
# of CMs	5	21	40	14	8	88	26.3

Percent of Case Managers That Are at or Under the National Caseload Standard of 15					
СМО	# Case Managers w/ Primary Caseload	# with Caseload at 15 or lower	Percent at 15 or lower		
CHS	25	9	36.0%		
LSF	30	8	26.7%		
OHU	33	9	27.3%		
HFC	88	26	29.5%		

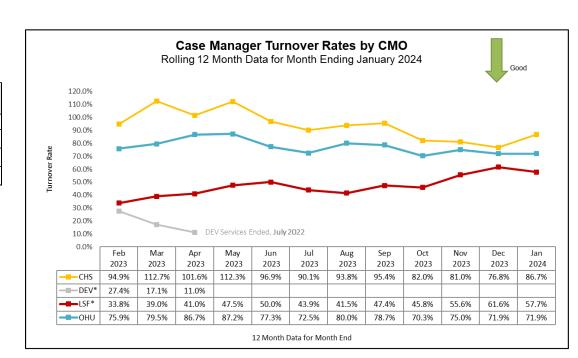
Case Management Organization Turnover

12 Month Case Manager Turnover Rates by Agency

Employee Turnover Rates By CMO 12 Month Data for Month Ended January 2024				
CMO	Case Manager	Case Manager Supervisor		
CHS	86.7%	52.6%		
LSF*	57.7%	15.4%		
OHU	71.9%	45.5%		

7/2/22 - Transition from Devereux to Lutheran Services Florida; the 12-months required for a "Rolling Year Total" has been split between agencies:

- DEV: Mar-22 to Jun-22 (4 months)
- LSF: Jul-22 to Feb-23 (8 months)



^{*} Data Excludes Unit Supervisors, FTC Facilitators & Resigned CMs Count

0 1 1 64 5 01 11 / 4)				
Ca	seload of 1 - 5 Children (+	-1)		
смо	Case Workers	#		
OHU	Isaacs, August	4		
OHU	Brody, Jessica	3		
OHU	Ventura, Armando	1		
OHU	Myers, Julieanne	1		
NTF	Tetreault, Taylor	1		
LSF	Collins, Sara	1		

Ca	Caseload of 6 - 15 Children (-2)				
СМО	Case Workers	#			
CHS	Bunino, Giosue	15			
LSF	Lee, Tamar	15			
LSF	Louis, Rachelle	15			
LSF	Ellis, Darren	15			
LSF	Coleman, Tangela	15			
LSF	Pierce, Pamela	14			
OHU	Howe, Danielle	14			
LSF	Franklin, Yoshika	14			
CHS	Hook, Kathryn	14			
NTF	Mattison, Sharon	13			
OHU	Shay, Ryan	13			
CHS	Knowlton, Sera	12			
LSF	Stremy, Suzette	11			
NTF	Bates, Brittany	11			
OHU	Sausaman, Allison	11			
CHS	Covington, Walter	10			
CHS	Whiting, Kari	10			
CHS	Figueroa, Chaire	10			
CHS	Dawes, Dominique	10			
NTF	Conklin, Danielelle	10			
NTF	Cruz, Ana	9			
CHS	Hunte, Jeleta	9			
OHU	Dellinger, Michael	9			
OHU	Nettles, Markisha	8			
NTF	Wolf, Lauren	8			
CHS	Jackson, Sasha	7			
NTF	Jones, Gwendolyn	6			

Cas	eload of 16 - 24 Children	(+5)			
Cas					
СМО	Case Workers	#			
OHU	Garcia, Anakeidie	24			
CHS	Kaina, Kelly	24			
CHS	Meola, Laura	24			
LSF	Evans, Mikayla	24			
CHS	Bain, Claire	23			
OHU	Thompson, Wyshana	23			
OHU	Dedrick, Dawn	23			
OHU	Bello, Bianca	22			
CHS	Rodgers, Aleah-Faith	22			
CHS	Sawyer, Jonathan	22			
LSF	Bon-Fiol, Nikol	22			
OHU	Brutus, Marie	22			
OHU	Young, Vanessa	21			
LSF	Hettmansperger, Katelin	21			
CHS	Harker, Aleah	20			
LSF	Willingham, Jadashia	20			
LSF	Brown, Desiree	20			
LSF	Pena, Yulissa	20			
LSF	Morris, Alundrea	19			
OHU	Price, Sydney	19			
LSF	Mcnulty, Andriea	19			
OHU	Mullis, Felicia	19			
OHU	Hadad, Nagjonna	19			
CHS	Sales, Nura	18			
LSF	Londono, Reina	18			
LSF	Blackwood, Sandra	18			
OHU	Cherident, Camy	18			
LSF	Ramnaugh, Shan	18			
LSF	Johnson, Tania	18			
OHU	Southall, Akeva	17			
OHU	Valencia, Alejandro	17			
LSF	Bickel, Sherry	17			
LSF	Lynch, Rodina	17			
LSF	Escartin Vega, Kathia	17			
LSF	Cruz, Veronica	17			
LSF	Lott, Carla	17			
LSF	Brown, Ciara	17			
LSF	Blocker, Amanda	16			
LSF	Williams, Careatha	16			
CHS	Lopez, Lena	16			

Caseload of 25 - 29 Children (+3)				
смо	Case Workers	#		
OHU	Cleveland, Tammy	29		
CHS	Fort, Angela	29		
OHU	Kohn, Ludessa	29		
CHS	Pression, Alexa	28		
CHS	Sisk, Sarah	28		
LSF	Renfro, Andrew	28		
OHU	Pizarro, Frances	27		
OHU	Reyes, Jasmine	27		
CHS	Bruce, Kortney	26		
CHS	Beasley, Charlita	26		
CHS	White, Melinda	26		
OHU	Mcgahee, Timika	26		
LSF	Pamphile, Emmanuella	26		
CHS	Angulo, Kayla	25		

	Caseload of 30+ Children				
СМО	Case Workers	#			
OHU*	Smith, Lorie	51			
OHU*	Bailon, Margarita	48			
OHU*	Fuentes, Norma	46			
OHU*	Villegas, Anna	44			
OHU*	Washington, Woodrica	43			
CHS	Mcphail, Allissa	31			
OHU	Johnson, Randi	30			
OHU*	Simmons, Shannon	30			

Unit Supervisors Carrying Cases			
смо	Case Workers	#	
CHS	Luskey, Taylor 4		
OHU	Colon, Lisette	4	
NTF	Phillip, Wanda 3		
CHS	Cortes, Jennifer	3	

Circuit 10 Children Active by Assignment Role for CMO TAYS, FTC and Adoption Workers

Data as of 02/25/24

Case Worker	Pri.	Sec.	оос	Grand Total
Mills, Clyatt	10	0	0	10
FTC - CHS	10	0	0	10
Nieves, Carlos	17	10	0	27
Humber, John	14	76	0	90
TAYS - CHS	31	86	0	117
Cortes, Jennifer	3	34	0	37
Dawes, Dominique	10	6	0	16
Whiting, Kari	10	6	0	16
Adoption - CHS	23	46	0	69
Peralta, Joshua	31	0	0	31
Jones, Dane	0	38	0	38
TAYS - LSF	31	38	0	69
Collins, Sara	1	8	0	9
Parrish, Elizabeth	0	23	0	23
Hampton, Sharday	0	8	0	8
Adoption - LSF	1	39	0	40
Metelus, Getro	2	22	1	25
Sandbrook, Mary	10	23	0	33
Vazquez, Roger	6	36	2	44
TAYS - OHU	18	81	3	102
Howe, Danielle	14	1	0	15
Nettles, Markisha	8	3	0	11
Southall, Akeva	17	0	0	17
Myers, Julieanne	1	0	0	1
Adoption - OHU	40	4	0	44
TAYS Total	80	205	3	288
Adoptions Total	64	89	0	153
Pri. = Primary - Sec. = Sec	-			-

<u>Data Source</u>: FSFN Report - Children Active Receiving In-Home or Out-of-Home Services Daily Listing by District

	Health Information in FSFN for Children in OHC as of 02/25/2024							
Agency	# of Children in OHC	% With a Medical Record in FSFN	% With Medical Service in last 12 Months	% With Dental Service in Last 7 months	% with Immunizations Up to Date	Overall Performance		
CHS	378	100.0%	98.1%	93.1%	98.1%	96.5%		
LSF	440	100.0%	98.2%	88.0%	98.0%	94.7%		
OHU	395	99.0%	96.5%	89.6%	94.7%	93.6%		
HFC	1213	99.7%	97.6%	90.2%	96.9%	94.9%		
Source: FSF	N report 1009 "S	Source: "Healthca	re Service Information	for OHC"				

Health Information in FSFN as of 02/25/2024						
Agency	# of Missing Medical Records	# of Medical Appointments Needing Update	# of Dental Appointments Needing Update	# of Immunization Needing Update		
CHS	0	7	19	7		
LSF	0	8	36	9		
OHU	4	14	25	21		
HFC 4 29 80 37						
Source: "He	althcare Service	Information for OHC	- Report 1009"			

Scorecard Measures 9 & 10 - Children Receiving Healthcare Services

SM 9 - Percent of children in out-of-home care who have received medical services in the last 12 months – Target = 95% SM 10 - Percent of children in out-of-home care who have received dental services in the last 7 months – Target = 95%

Scorecard Measure #9 Children Receiving Medical Services Within Last 12 Mths					
	Daily Snapshot as of 02/25/2024				
Agency Appointment Total Children Percent Medica					
Agency	within last 12 mths	out-of-home care	Services Received		
CHS	371	378	98.1%		
LSF	432	440	98.2%		
OHU	381	395	96.5%		
HFC Total 1184 1213 97.6%					
Statewide	16,980	18,361	92.5%		

Source: FSFN report 1096 – Children in OHC Who Received Medical Services in the Last Twelve Months

Scorecard Measure #10 Children Receiving Dental Services Within Last 7 Mths Daily Snapshot as of 02/25/2024				
Agency	Appointment	Total Children	Percent Dental	
CHS	within last 7 mths 257	out-of-home care 276	Services Received 93.1%	
LSF	263	299	88.0%	
OHU	216	241	89.6%	
HFC Total	736	816	90.20%	
Statewide	9,989	12,495	79.94%	

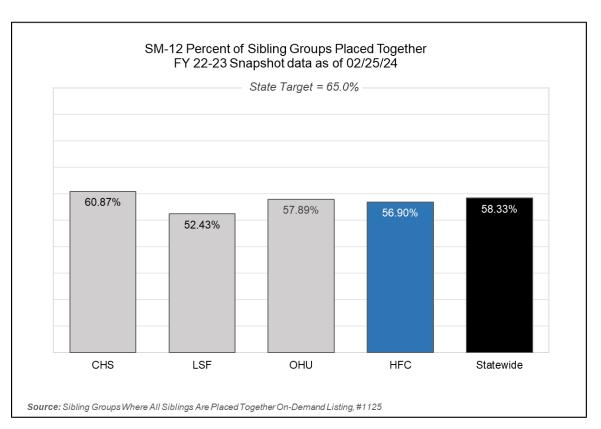
Source: FSFN report 1093 – Children in OHC Who Received Dental Services in the Last Seven Months



19

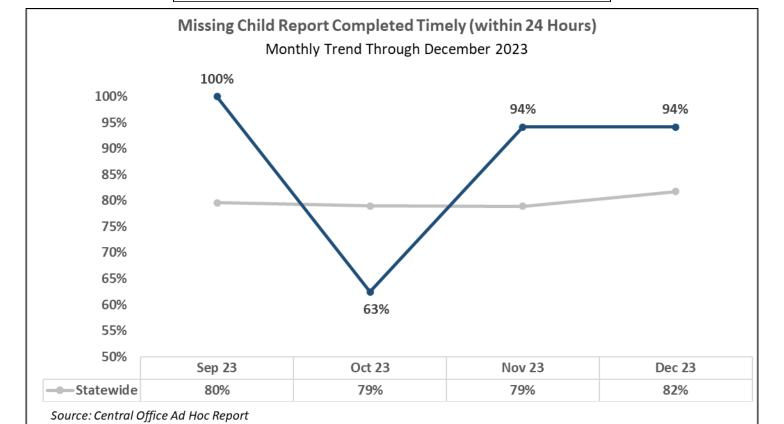
SM12 - Percent of Sibling Groups Placed Together FY 22-23 Snapshot data as of February 25, 2024					
Agency	Number of Cases w/ Siblings Together	Total Cases Sibling Groups	Percent of Siblings Placed Together		
CHS	56	92	60.87%		
LSF	54	103	52.43%		
ОНИ	55	95	57.89%		
HFC	165	290	56.90%		
Statewide 2,553 4,377 58.33%					
Source: Sibling Groups Where All Siblings Are Placed Together On-Demand Listing, #1125					

Number of sibling groups to achieve SM12 target – 28 Sibling Groups

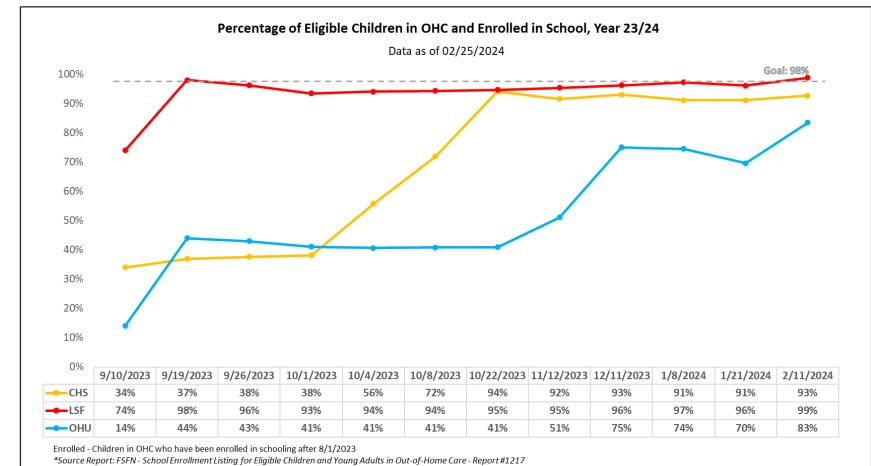




6					
Data as of 02/25/24					
	Current Missing	Late Reports	Late ATL	Recoveries	Late Debriefs
CHS	1	0	0	1	0
LSF	1	0	1	1	0
OHU	0	0	0	1	1
СРІ	0	0	0	0	0
Total	2	0	1	3	1
Source: HFC MCR Tracking Log ATL = Attempts to Locate					

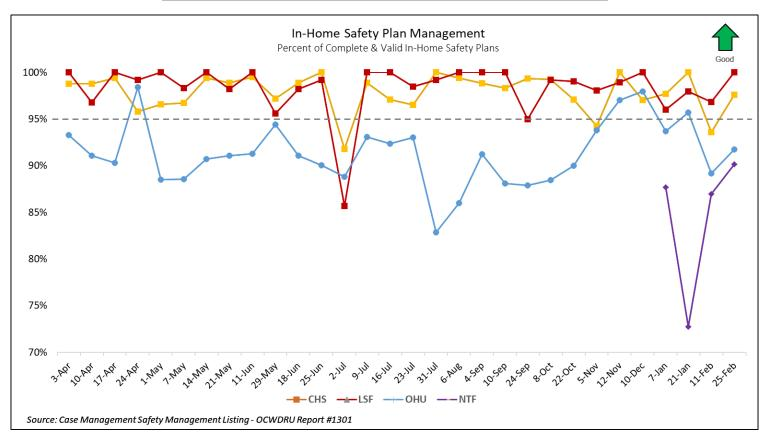


School Enrollment Updated in FSFN for School Year 23/24					
СМО	Updated School Record	Eligible Children in OHC	Percent Updated		
CHS	224	245	91%		
LSF	244	246	99% 🐥		
OHU	191	234	82%		
Total	659	725	91%		



In-Home Safety Plan Management							
Perc	Percent of Completed In-Home Safety Plans under 180 Effective Days						
		Data as of 02/25/20)24				
Agongu	No -or- Expired Complete & Valid Total Required Percentage						
Agency	Safety Plans	Safety Plans	Safety Plans	Complete			
CHS	3	121	124	97.6%			
LSF	0	99	99	100.0%			
ОНИ	7	78	85	91.8%			
NTF	6	55	61	90.2%			
HFC Total*	16	353	369	95.66%			

Source Report: Case Management Safety Management Listing - OCWDRU Report #1301 Target of 95%



Relative / Non-Relative Unified Home Study Approval Status 45 Days since Case Transfer - Past Due				
Agency	# of UHS	Status - Pending	Status - No UHS	
CHS	7	1	6	
LSF	10	5	5	
OHU	10	4	6	
Total	27	10	17	

Child Placement Agreement Errors

Active CPA's with errors and non-active CPA's needing closure.

	Child Placement Agreement Errors Data as of 02/25/2024								
				The :	11 active CPA	's with errors con	tain the 19 tot	tal errors.	
Agency	Total CPA's Needing Correction	Non-Active CPA's Needing Closure	Total Active CPA's not Completed		New CPA Needed	Need to Upload Signed Agreement	Need Supervisor Approval	No Provider Listed	Total Errors
CHS	8	0	8 5 4 2 1 1			12			
LSF	1	0	1				1	1	2
OHU	2	0	2		1	2	2		5
Total	11	0	11		6	6	5	2	19

Source: FSFN - Child Placement Agreement Status for Children in Out-of-Home Care On-Demand Listing - OCWDRU Report #1256 Criteria: Children with a CPA Effective Date.

Percent of Children with an Active Completed CPA Data as of 02/25/2024

Agency	Total Active CPA's	CPA's Fully Completed	% of Completed CPA's
CHS	32	24	75%
LSF	31	30	97%
OHU	7	5	71%
Total	70	59	84%

Source: FSFN - Child Placement Agreement Status - OCWDRU Report #1256 Criteria: Children with an CPA Effective Date.



Community Based Care Lead Agency Map

02

Escambia Santa	Okaloosa		Holmes circui
Rosa	01	Walton	Washington
			The state of the s

LEGEND				
Circ	uit	Region	Counties	Lead Agency
	1	North West	Escambia, Okaloosa, Santa Rosa, Walton	Families First Network
	2		Franklin, Gadsden, Jefferson, Leon, Liberty, Wakulla	Northwest Florida Health Network
	14		Bay, Calhoun, Gulf, Holmes, Jackson, Washington	Northwest Florida Health Network
	3	North East	Columbia, Dixie, Hamilton, Lafayette, Madison, Suwannee, Taylor	Partnership for Strong Families
	4		Clay	Kids First of Florida, Inc.
	4		Duval, Nassau	Family Support Services of North Florida, Inc.
	7		St. Johns	St. Johns County Board of Commissioners
	7		Flagler, Putnam, Volusia	Community Partnership for Children, Inc.
	8		Alachua, Baker, Bradford, Gilchrist, Levy, Union	Partnership for Strong Families
	5	Central	Citrus, Hernando, Lake, Marion, Sumter	Kids Central, Inc.
	9		Orange, Osceola	Embrace Families
	10		Hardee, Highlands, Polk	Heartland For Children
	18		Seminole	Embrace Families
	18		Brevard	Brevard Family Partnerships
	6	Sun Coast	Pasco, Pinellas	Family Support Services of SunCoas
	12		DeSoto, Manatee, Sarasota	Safe Children Coalition
	13		Hillsborough	Children's Network of Hillsborough
	20		Charlotte, Collier, Glades, Hendry, Lee	Children's Network of Southwest Florida
	15	South East	Palm Beach	ChildNet, Inc.
	17		Broward	ChildNet, Inc.
	19		Indian River, Martin, Okeechobee, St. Lucie	Communities Connected for Kids
	11	Southern	Miami-Dade	Citrus Family Care Network
	16		Monroe	Citrus Family Care Network





Resource News Flash | February 2024

AWARENESS FOR FEBRUARY

- Foster Family Appreciation Week 2/5 – 2/9
- Valentine's Day 2/14
- Teen Dating Violence Awareness
- Black History Month

HEALTH RESOURCES

For more COVID information specific to Florida, go to <u>floridahealthcovid19.gov</u>

Call Center is available 24/7 (866) 779-6121 or email COVID-19@flhealth.gov.

For more vaccine information go to

https://floridahealthcovid19.gov/covid-19vaccines-in-florida/

SAFETY RESOURCES

Internet Safety and Tips

- Information, Advice and Support to Keep Children Safe Online (internetmatters.org)
- NetSmartz Home (missingkids.org)

Safe Sleep

https://www.ounce.org/safe_sleep.html

Swim Safety Tips

- Pool Party Water Safety Tips: https://bit.ly/41UoFcY
- Water Safety Tips: https://www.ounce.org/water safety.ht
 ml

Hot Car Safety Tips

 https://www.nhtsa.gov/campaign/heat stroke

COMMUNITY RESOURCES

FREE TBRI Training

Saturday, February 17 from 9AM-12PM St. Paul Lutheran Church 4450 Harden Blvd. Lakeland, FL worthyandknownfp.org/current-classes-florida

FREE Grief & Loss Seminar

Thursday, March 7 from 6:30PM-8:30PM Victory Church 1401 Griffin Rd. Lakeland, FL Register: <u>gentry-morrison.com</u> or call 863-688-7679

Free Books for Children 0-5

https://uwcf.org/dolly-partonsimagination-library/

United Way's 211

Call 211 or visit 211.org
Getting free confidential help for needs
such as food, housing, employment,
utilities, mental health and much more is
just a text, call, or click away.

ECHO Ministries

Help provide tangible needs to children in foster, adoptive, relative and non-relative care.

To Donate: ECHO Distribution Center every Wednesday from 9AM-12PM at 3625 Century Blvd Unit 1A, Lakeland, FL. https://www.echoministriesflorida.net/

Find Help (Previously Aunt Bertha)

https://www.findhelp.org/
Find local resources for food, health,
housing, employment programs & other
community resources in seconds.

HOPE FLORIDA A PATHWAY TO PROSPERITY Call 850-300-HOPE

myflfamilies.com/services/hope-florida

Services offered by Hope Navigators:

- Identifying goals and barriers
- Referrals to local, community-based partners
- One-on-one support to develop a plan to achieve economic-self sufficiency

Autism/ASD Support Group

Last Friday of each month 10AM-11:30AM
At Bonnet Springs Park in Lakeland
Childcare will be provided.
Please call (813) 455-2846 or
email Efigueroa2@usf.edu to register.

Circuit 10 Children's Mental & Behavioral Health Resources

https://sites.google.com/view/floridac10 mhbhresources/home

On this site you will find:

- Heartland for Children's Parent Portal
- MvFloridaMvFamily Community Services
- Florida Mobile Response Team- 24/7 Crisis Assistance
- Florida Statewide Medicaid Managed Care
- Florida Association of Christian Child Caring Agencies
- Florida Network Short-term Residential Programs
- Center for Autism Related Disabilities (CARD)
- National Alliance on Mental Illness
- Post Adoption Support
- Zebra Coalition
- Central FL Behavioral Health Network
- Hope Florida A Pathway to Prosperity

Food Distribution Schedule

Polk, Highlands and Hardee Counties Food Distribution Sites uwcf.org/initiatives/enghunger/schedule/

Healthy Families Florida

Family support and coaching program that helps parents provide the safe and stable environments children need for healthy growth and development. healthyfamiliesfla.org/programs map.html

Domestic Violence Services

Peace River Center's Domestic Violence Program provides free, confidential services for individuals affected by domestic violence, sexual assault and human trafficking crimes, their family members and friends in Polk, Hardee and Highlands counties.

24-Hour Domestic Violence Crisis Lines Hardee/Highlands 863.386.1167

Polk 863.413.2700

Victim Services Office Line 863.413.2708
Victim Services – Polk County1860 South
Crystal Lake Drive, Lakeland, FL 33801

Victim Services – Hardee/Highlands Counties

1570 Lakeview Drive, Sebring, FL 33870

HFC EVENTS

Foster Care Info Night

Tuesday, March 4th at 6:30PM 1239 E Main St. Bartow, FL 33830 (2nd Floor) Register: 863-519-8900 x 289

2024 Child Welfare Provider Fair

Thursday, April 25th from 10AM-4PM Bartow Civic Center 2250 S Floral Ave, Bartow RSVP:

https://form.jotform.com/231225767485059

HFC's "Let's Talk About it" Podcast

where we provide education and resources for family matters in Polk, Highlands and Hardee Counties

Apple Podcasts / Anchar / Spotity / YouTube



Resource News Flash | February 2024

POLK COUNTY

Free Trainings for Parents & Teachers

Early Learning Coalition of Polk County is hosting classes in multiple locations providing tools and resources and food. Space is limited.

Register here: https://bit.lv/3AJaNz3

Peer Recovery Center

Center for Behavioral Health Annex 1501 1st Street South, Winter Haven, FL 33880 Hours: Monday – Friday from 9AM-3PM The center is a place for adults with a mental health diagnosis to receive education, support, resources and socialization.

Contact: (863) 293-1121 x 205789 for more info

Florida Children Museum

400 Bonnet Springs Blvd. Lakeland, FL 33815 Contact: (863) 687-3869 https://explorefcm.org

Carol Jenkin Barnett United Way Resource Center

Offers weekly classes for children from infants through age 5 where parents and children will learn and socialize as they participate in fun, stimulating, developmental activities. These classes are FREE and a great opportunity to meet other moms and caregivers.

- Breast Feeding Support Group
- Autism/ASD Support Group
- Child Development Classes
- Free Tax Prep
- Healthcare Navigator
- Free Child Development Screenings (1st Wednesday and 3rd Monday each month)
- Infant Massage Classes

Location: 400 Bonnet Springs Blvd. Lakeland, FL 33815 https://uwcf.org/resourcecenter/

HIGHLANDS COUNTY

Swimming Lessons at YMCA

http://www.highlandsymca.org/aquatics.htm

Champion for Children

Provides child abuse and neglect prevention programs and early-intervention services to children and families in Highlands County.

Contact for more info about the documentary **RESILIENCE: The Biology of Stress and the Science of Hope** which talks about the connection between trauma and health.

Office: (863) 382-2905

https://www.championforchildren.org/

Children's Museum of the Highlands

Hands on Learning for Ages 1-12 Cost: \$8/per person (ages 1+) for all day play. 219 N Ridgewood Dr. Sebring, Florida (863) 451-5385 (contact museum for updated hours)

Preservers of Life

Highlands County Community Nursing Organization This organization provides prevention healthcare and helps businesses and individuals integrate holistic health and wellness practices.

Kasey Pacheco, Community Nurse Collaborator Kasey@preserversoflife.com | (863) 420-5255

FREE GED Prep & ESOL Classes

South Florida State College is offering free classes for adults in Highlands and Hardee Counties to improve adult literacy.

Contact: Sari Crews

863-784-7473 | sari.crews@southflorida.edu https://www.southflorida.edu/future-students/generaleducational-development-program-ged

HARDEE COUNTY

Hardee County Swimming Resources

<u>Swim Lessons | Florida Department of Health in Hardee (floridahealth.gov)</u>

Hardee Help Center

A Christ-centered community service organization bringing hope & healing to Hardee County families in difficult seasons of life.

713 E Bay Street Wauchula, FL 33873

Contact: info@hardeehelpcenter.com | 863-773-0034

Visit Hardee

Website for upcoming events, community updates and resources: https://www.visithardee.com/events

FREE GED Prep & ESOL Classes

South Florida State College is offering free classes for adults in Highlands and Hardee Counties to improve adult literacy.

Contact: Sari Crews

863-784-7473 | <u>sari.crews@southflorida.edu</u> https://www.southflorida.edu/future-students/generaleducational-development-program-ged



For additional resources and county events, check out our most recent Parent's Corner Newsletter.