

Community Based Care: Hardee, Highlands & Polk Counties

CBC Performance and Quality Improvement Meeting Data for Week Ended Sunday, November 13, 2022

Video Conference Meeting

Wednesday, November 16, 2022 at 9 a.m.

Conference Call: 866-607-2795 Participant Number: 830 755 402#



Community Based Care Lead Agency Scorecard

FY 22-23, 1st Quarter: July 01, 2022 to September 30, 2022

CBC Lead Agency Scorecard Performance Table		Sa	fety			Perma	anency			Well-	Being	
Measures	1. Rate of Abuse per 100,000 days while in foster care.	2. Percent of children who are not neglected or abused during in- home services.	3. Children who are not neglected or abused after closure of services.	 Children under supervision who are seen every 30 days. 	 Children exiting foster care to a permanent home within 12 months of entering care. 	6. Children achieving permanency in 12 months for children in foster care 12 to 23 months.	7. Children who do not re-enter foster care within 12 months of moving to a permanent home.	8. Children's placement moves per 1,000 days in foster care.	9. Children in out-of- home care who have received medical services in the last 12 months.	10. Children in out-of- home care who received dental services within the last 7 months.	11. Young adults in foster care at age 18 that have completed or are enrolled in secondary education.	12. Children placed with all of their siblings who are in out of home care.
Standard	8.5	95.0%	95.0%	99.5%	40.5%	43.6%	91.7%	4.12	95.0%	95.0%	80.0%	65.0%
Reporting Period	07/01/21 to 06/30/22	07/01/21 to 06/30/22	01/01/21 to 12/31/21	10/01/21 to 09/30/22	10/01/20 to 09/30/21	10/01/21	10/01/19 to 09/30/20	10/01/21 to 09/30/22	09/30/22	09/30/22	10/01/21 to 09/30/22	09/30/22
Brevard Family Partnership	7.38	94.6%	96.6%	99.7%	33.5%	53.0%	94.6%	3.71	97.0%	90.6%	95.8%	57.0%
ChildNet - Broward	8.60	96.8%	96.1%	99.7%	32.1%	51.9%	80.6%	3.67	96.2%	88.0%	83.6%	65.4%
ChildNet - Palm Beach	10.42	95.7%	95.7%	99.6%	32.3%	61.7%	92.8%	3.47	97.4%	89.9%	57.1%	59.8%
Children's Network of SW Florida	7.00	97.3%	97.0%	99.9%	33.0%	57.1%	95.1%	4.94	96.3%	95.4%	90.2%	58.9%
Children's Network-Hillsborough	7.42	96.1%	97.0%	98.0%	27.1%	32.1%	94.0%	7.24	86.1%	65.5%	61.0%	57.3%
Citrus Health Network	2.82	95.6%	99.1%	99.6%	27.5%	43.6%	93.8%	3.22	97.3%	96.6%	94.8%	60.2%
Communities Connected for Kids	8.13	94.6%	97.5%	99.7%	45.4%	76.6%	92.2%	3.27	97.9%	89.9%	82.6%	58.0%
Community Partnership for Childr.	5.54	94.1%	97.2%	99.4%	24.4%	52.6%	86.6%	4.26	94.7%	71.1%	87.5%	61.3%
Embrace Families	8.45	94.3%	97.4%	97.9%	29.7%	46.5%	90.7%	6.51	60.4%	39.1%	83.3%	59.0%
Families First Network	9.34	95.1%	97.4%	99.6%	24.4%	41.0%	89.6%	7.36	94.5%	87.5%	79.4%	59.1%
Family Integrity Program	2.24	96.1%	96.8%	99.8%	49.1%	87.9%	93.0%	3.25	100.0%	97.8%	75.0%	61.1%
Family Support Services North Fla	5.33	96.5%	96.9%	99.8%	33.4%	63.3%	83.1%	5.29	96.9%	91.9%	96.8%	56.4%
FSS Suncoast	8.49	93.8%	96.2%	97.0%	25.5%	40.9%	93.3%	5.99	78.0%	54.2%	89.4%	61.5%
Heartland For Children	8.82	95.0%	97.6%	99.8%	35.5%	43.7%	92.3%	3.50	97.8%	92.4%	96.8%	58.7%
Kids Central, Inc.	4.96	95.6%	97.0%	99.1%	31.6%	38.0%	87.8%	7.17	82.6%	62.3%	77.1%	65.1%
Kids First of Florida, Inc.	4.74	98.8%	94.9%	96.5%	32.1%	46.1%	86.0%	4.32	89.3%	60.9%	60.0%	63.3%
Northwest Florida Health Network	6.86	96.3%	97.0%	99.6%	28.9%	51.0%	91.8%	5.53	91.2%	89.5%	82.7%	61.7%
Partnership for Strong Families	5.82	97.5%	97.8%	99.9%	23.3%	56.9%	94.3%	5.28	87.2%	62.7%	92.5%	55.3%
Safe Children Coalition	5.88	97.3%	94.7%	99.4%	38.9%	44.6%	91.7%	4.66	97.6%	84.6%	72.0%	64.3%
Statewide	7.20	95.7%	96.7%	98.8%	30.6%	47.8%	90.7%	5.27	87.9%	74.6%	81.8%	60.2%
Red Zone	8.85	92.9%	92.9%	98.9%	36.3%	39.2%	90.8%	4.54	89.9%	89.9%	69.9%	60.0%



Contract Measures at a Glance

CBC Contract Measures – HFC Performance with CMO Breakdown

		t Measures - HFC Pe Y 22-23 – 2nd Quarter as c			Breakdowi	ı			
SFY 22-23 Contract Measure / Indicator	Reporting Period Desciption	Quarterly Trend	Prior Qtr (4th Quarter)	Current Qtr / Date Ranges	Current Target	Current Qtr Performance	СНЅ	LSF	они
1 SM01 - Rate of abuse per 100,000 days while in out-of-home care.	Twelve month period ending three months prior to the end of the report quarter.		9.74	2nd Qtr 10/1/21-9/30/22	8.50	8.49	9.42	8.42	7.60
2 Number of children with finalized adoptions between July 1, 2022 and June 30, 2023.	Performance through the end of the month prior to the report month. Self Reporting	180 100 20	186 (PR: 180)	2nd Qtr October 22	198 (Pro-Rated)	30.5 (PR: 101)	6.5 (PR:30)	18 (PR: 33)	6 (PR: 38)
 SM04 - Percentage of children under 3 supervision who are seen every thirty (30) days. 	Twelve month period ending as of the end of the report quarter.	100% 99% 98%	99.77%	2nd Qtr 10/1/22-10/31/22	99.5%	99.96%	99.95%	99.97%	99.96%
 SM05 - Children exiting foster care to a permanent home within twelve (12) months of entering care. 	Twelve month period ending twelve months prior to the end of the report quarter.	45% 35% 25%	34.8%	2nd Qtr 1/1/21-12/31/21	40.5%	33.2%	31.4%	26.7%	41.6%
5 SM07 - Percentage of children who do not re- enter foster care within twelve (12) months of moving to a permanent home.	Twelve month period ending twenty-four months prior to the end of the report quarter.	95% 85% 75%	92.0%	2nd Qtr 1/1/20-12/3/20	91.7%	94.3%	93.7%	97.1%	90.6%
6 SM08 - Children's placement moves per 1,000 days in foster care.	Twelve month period ending as of the end of the report quarter.	4.00 2.50 1.00	3.90	2nd Qtr 1/1/22-12/31/22	4.12	3.62	3.10	4.53	3.44
 SM09 - Percent of children in out-of-home care who have received medical services in the last twelve (12) months. 	Last day of the report quarter.	100% 95% 90%	97.1%	2nd Qtr 12/31/22	95.0%	97.4%	98.8%	96.7%	96.5%
8 SM10 - Percent of children in out-of-home 8 care who have received dental services in the last seven (7) months.	Last day of the report quarter.	100% 90% 80%	91.8%	2nd Qtr 12/31/22	95.0%	91.4%	92.8%	88.6%	92.7%
SM11 - Percent of young adults who aged out of foster care who have completed or are enrolled in secondary education, vocational training, and/or adult education.	Twelve month period ending as of the end of the report quarter.	110% 90% 70%	100.0%	2nd Qtr 1/1/22-12/31/22	80.0%	96.8%	100.0%	91.7%	100.0%



Scorecard Measure 4 – November Weekly Report

Percent of children under supervision who are required to be seen every 30 days

Scorecard Measure #4 - Children Under Supervision Who Are Seen Every Thirty Days Supervision between 11/01/22 - 11/30/22							
Agency	# of Children Not % of Children						
CHS	5	99.87%					
LSF	10	99.54%					
OHU	11	99.71%					
Total 26 99.71%							
Source: "Childre	en Under Supervision Who Are Report #1144" Data-as-of:						

Scorecard Measure 4 - October Month-end Report

Percent of children under supervision who are required to be seen every 30 days

Scorecard Measure #4 - Children Under Supervision Who Are Seen Every Thirty Days Month-End Supervision - October 2022								
Agency # of Children <u>Not</u> % of Children seen in 30 days seen timely								
CHS	3	99.95%						
LSF	1	99.97%						
OHU	3	99.96%						
Total	Total 7 99.96%							
Source: "Children Under Supervision Who Are Seen Every Thirty Days - Report #1144" Report-as-of: 11/09/22								



Target = 70% Mothers and 50% Fathers - seen monthly

	Birth Parent Contact Completed 11/01/22 to 11/30/22									
AGENCY	AGENCY # Moms # Moms Mom % # Dads # Dads Dad % Combined Required Completed Completed Required Completed Average									
CHS	211	37	17.5%	133	3	2.3%	9.9%			
LSF	202	50	24.8%	145	20	13.8%	19.3%			
OHU	170	41	24.1%	117	22	18.8%	21.5%			
TOTAL	583	128	22.0%	395	45	11.4%	16.7%			

Source: FSFN Data Warehouse – Ad Hoc Report; Data-as-of: 11/14/22

	Birth Parent Contact Completed Month-end Data for October 2022									
AGENCY	AGENCY # Moms # Moms Mom % # Dads # Dads Dad % Combined Required Completed Completed Required Completed Average									
CHS	197	116	58.9%	122	47	38.5%	48.7%			
LSF	202	96	47.5%	143	48	33.6%	40.5%			
OHU	OHU 165 89 53.9% 113 43 38.1% 46.0%									
TOTAL	564	301	53.4%	378	138	36.5%	44.9%			

Source: FSFN Data Warehouse – Ad Hoc Report; Report-as-of: 10/31/22, Data-as-of: 11/07/22

Mother Contact Green: 70% or above, Yellow: 69% - 60%, Red: 59% or less

Father Contact Green: 50% or above, Yellow: 49% - 40%, Red: 39% or less

Scorecard Measures 5 & 6 - Children Achieving Permanency

SM05 - Percent of children exiting care to a permanent home within 12 months of entering care – **Target = 40.5%** SM06 - Percent of children exiting care to a permanent home for children in care 12-23 months – **Target = 43.6%**

	Reunifications Entered into FSFN: Week of 11/07/22 thru 11/13/22						
Agency	Timely	Un-Timely	Total				
CHS		1	1				
LSF		3	3				
OHU	OHU 4 4						
Total	0	8	8				

	vailabilities vailability as of 11/07/22
Youth Villages	Peace River Home-to-Stay
3 – Polk	5 – Polk 0 – Highlands / Hardee

Scorecard Measure #5 - 01/01/21 to 12/31/21 Children Achieving Permanency within 0-12 Mths FY 22-23 - <u>2nd Qtr</u> as of 11/13/22								
Agency	Agency Permanency within 12 mths Out-of-home care Reunification							
CHS	77	245	31.4%					
LSF	73	273	26.7%					
OHU	OHU 109 262 41.6% 🎽							
HFC Total	259	780	33.21%					

SM05 - Percentage to reach Yellow = **36.5%**

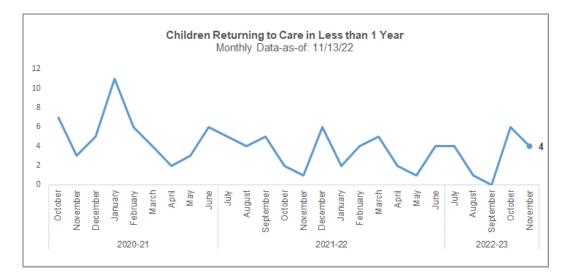
Scorecard Measure #6 - 01/01/22 Children Achieving Permanency within 12-23 Mths FY 22-23 - 2nd Qtr as of 11/13/22

Agency	Permanency within 12-23 mths	Total Children LOS 12-23 mths	Percent Timely Reunification
CHS	40	106	37.7%
LSF	66	137	48.2% 🎽
OHU	33	82	40.2%
HFC Total	139	325	42.8%

SM06 - Percentage to reach Yellow = 39.4%

Children Returning to Care

Number of Children in a Recent Removal Episode Who Have Had a Prior Removal



	Removal Episodes for Children with a Prior Removal Removals entered into FSFN between 11/07/22 - 11/13/22								
Current Agency	Current Removal Date	Prior Unit	Prior Removal	Prior Discharge	Length of Stay (months)	Length from Prior Discharge (months)	LOR Range	SM07 Cohort	
CHS	11/7/2022	141839-CHSFL	5/12/2022	6/17/2022	1	4	< 1.0 yr	Y	
DEV	10/31/2022	141929-DEV	7/23/2019	10/30/2020	15	24	1.0 - 2.9 yrs	N	
DEV	10/31/2022	141929-DEV	7/23/2019	10/30/2020	15	24	1.0 - 2.9 yrs	N	
CHS	11/4/2022	141846-CHSFL	9/14/2021	10/6/2022	13	0	< 1.0 yr	N	
CHS	11/4/2022	141846-CHSFL	9/14/2021	10/6/2022	13	0	< 1.0 yr	N	
CHS	11/2/2022	141846-CHSFL	7/27/2021	4/14/2022	9	6	< 1.0 yr	Y	

Source: FSFN Data Warehouse Ad Hoc Report, Rpt-as-of: 11/14/22

Prior Weeks' Undiscussed Re-entries								
		Removals e	entered into FSFN	l between 10/31/22	2 - 11/06/22			
CHS	10/10/2022	141832-CHSFL	8/5/2014	4/20/2016	21	77	> 5.0 yrs	Ν

Source: FSFN Data Warehouse Ad Hoc Report, Rpt-as-of: 11/07/22

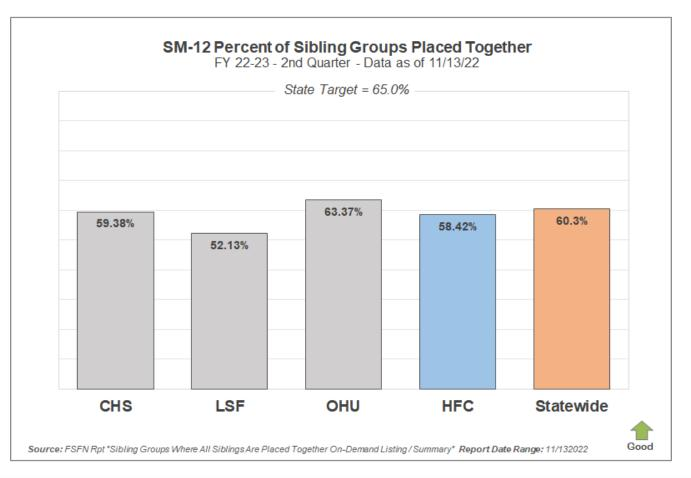
Scorecard Measure 12 – Separated Siblings

SM12 - Percentage of siblings groups in out-of-home care where all siblings are placed together – Target = 65.0%

SM12 - Percent of Sibling Groups Placed Together

Agency	Number of Cases w/ Siblings Together	Total Cases Sibling Groups	Percent of Siblings Placed Together
CHS	57	96	59.38%
LSF	49	94	52.13%
OHU	64	101	63.37%
HFC	170	291	58.42%


Number of sibling groups to achieve SM12 target – 20 Sibling Groups





Adoption Finalizations

Percent of Adoptions Finalized with 24 Months of Removal & Percent of Adoption Goal Met

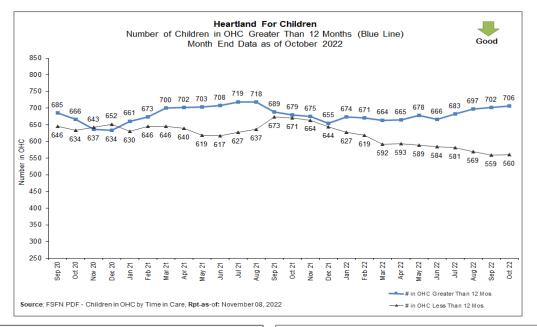


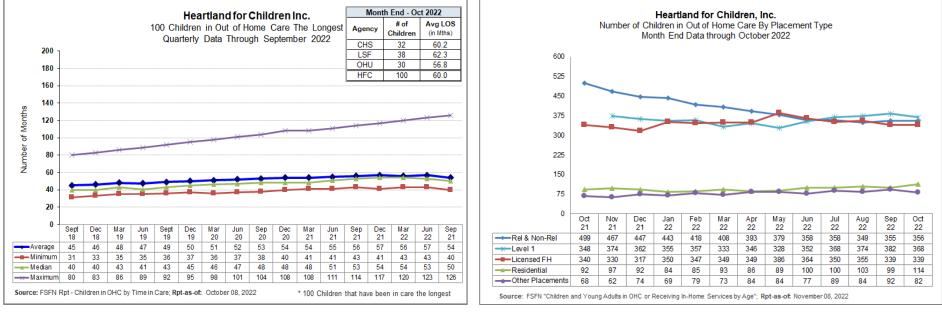
	Adoption Finalizations FY 22-23 - 2nd Quarter as of 11/14/22									
СМО	Subsidy Files Submitted	Quarter Target	Quarter Target Met							
CHS	3	6.5	29	22.4%						
LSF	1	11.5	25	46.0%						
OHU	8	3	31	9.7%						
Total	12	21	85	24.7%						

Adoption Finalizations Total Fiscal Year-to-Date									
TotalHFC% w/in 24FinalizedTargetMetMths									
37 198 18.7% 24.4%									

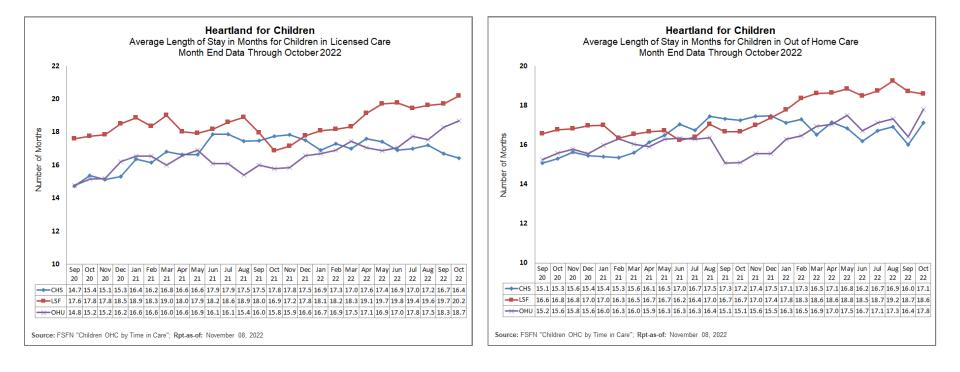


Permanency for Children in Out of Home Care





Length of Stay for Children by Case Management Organization





Children's Legal Services- Shelter Report

CLS Weekly Shelter Report FY 2022-23 as of November 14, 2022

			CL	S WE	EKLY	SHEL	TER RI	EPORT	[-FY 2	022-20	23			
	JUL	AUG	SEP	ост	NOV	DEC	JAN	FEB	MAR	APR	MAY	JUN	22/23 Totals	21/22 Totals
	JUL	AUG	JLI	001	NOV			learings		AFK	INIA I	301	Totals	Totals
Polk	29	24	18	34	5								110	315
Highlands	5	3	2	3	3								16	44
Hardee	0	0	1	0	0								1	23
Total	34	27	21	37	8								127	379
	# Children Removed													
Polk	50	55	29	73	22								229	551
Highlands	8	9	7	3	6								33	71
Hardee	0	0	5	0	0								5	43
Total	58	64	41	76	28								267	656
	-				То	tal Chilo	dren De	nied Sh	elter					-
Polk	0	0	0	0	0								0	0
Highlands	0	0	0	0	0								0	0
Hardee	0	0	0	0	0								0	0
Total	0	0	0	0	0								0	0
	-					hildren	Placed	with Rel	lative					-
Polk	28	43	18	31	16								136	285
Highlands	5	6	5	2	5								23	55
Hardee	0	0	5	0	0								5	26
Total	33	49	28	33	21								164	357
						dren Pla	aced wi	th Non F	Relative					
Polk	5	10	4	22	3								44	80
Highlands	0	0	2	0	0								2	6
Hardee	0	0	0	0	0								0	3
Total	5	10	6	22	3								46	89
						ildren P	laced w	ith Ficti	ve Kin					
Polk	1	0	0	0	0								1	6
Highlands	0	0	0	0	0								0	1
Hardee	0	0	0	0	0								0	1
Total	1	0	0	0	0								1	8
						hildren F	Placed i	n Foster	r Care					
Polk	16	2	7	20	3								48	180
Highlands	3	3	0	1	1								8	11
Hardee	0	0	0	0	0								0	11
Total	19	5	7	21	4								56	202

% of C	% of Children Sheltered Placed in Foster Care Data as of 11/14/22									
Month	n 20-21 21-22 22-23									
Jul	28.6%	22.1%	32.8%							
Aug	21.9%	43.5%	7.8%							
Sep	27.3%	28.2%	17.1%							
Oct	22.4%	28.9%	27.6%							
Nov	20.4%	36.8%	14.3%							
Dec	24.5%	19.4%								
Jan	25.0%	48.8%								
Feb	20.5%	15.6%								
Mar	21.7%	47.2%								
Apr	17.5%	26.9%								
May	23.4%	27.5%								
Jun	38.5%	32.4%								
FY Total	24.9%	30.8%	21.0%							

Shelter Count for the Week of November 08 - November 14, 2022									
	Polk	Highlands	Hardee						
Shelters	2	1	0						
Children Removed	3	3	0						
Placed w/ a Relative	2	3	0						
Placed w/a Non-Rel	1	0	0						
Placed w/a Fictive Kin	0	0	0						
Placed in Foster Care	0	0	0						



Case Transfer Staffing Data

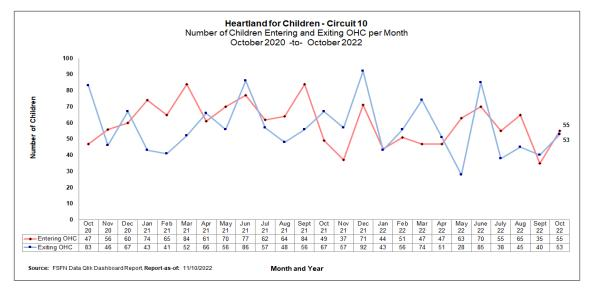
Case Transfer Data For Fiscal Year July 1, 2022 - June 30, 2023 - Data as of 11/15/22

	JUL	AUG	SEP	ост	NOV	DEC	JAN	FEB	MAR	APR	MAY	JUN	22-23 Totals	21-22 Totals		JUL	AUG	SEP	ост	NOV	DEC	JAN
Number of	i Chilo	Idren Non-Judicial In - Home Services																				
CHS	32	32	19	17	7								107	358	CHS	6	8	3	3	1		
LSF	36	34	20	38	23								151	355	LSF	10	10	5	8	6		
OHU Polk	12	18	13	7	7								57	147	OHU Polk	4	9	1	0	0		
One Hope	37	49	40	30	23								179	503	One Hope	3	3	0	3	12		
Total	117	133	92	92	60								494	1363	Total	23	30	9	14	19		
Out of Hor	ne Ca	ire													OCS / ICP	C Col	irtesy	Supe	rvisio	n		
CHS	19	19	16	13	6								73	200	CHS	0	0	0	0	0		
LSF	17	15	15	24	14								85	188	LSF	0	0	0	0	0		
OHU Polk	8	9	12	7	6								42	103	OHU Polk	0	0	0	0	0		
One Hope	12	8	12	6	8								46	113	One Hope	22	29	28	21	3		
Total	56	51	55	50	34								246	604	Total	22	29	28	21	3		
In - Home	Judic	ial													Reinstater	ment (of Pro	tectiv	e Ser	vices	Super	vis
CHS	5	0	0	0	0								5	4	CHS	0	3	0	0	0		
LSF	2	1	0	2	0								5	16	LSF	5	6	0	4	3		
OHU Polk	0	0	0	0	0								0	2	OHU Polk	0	0	0	0	0		
One Hope	0	2	0	0	0								2	6	One Hope	0	4	0	0	0		
Total	7	3	0	2	0								12	28	Total	5	13	0	4	3		

22-23 21-22 FEB MAR APR MAY JUN AN Totals Totals son (Notice of Hearings)

Children Entering & Exiting Care

Number of Children Entering and Exiting Out-of-Home Care per Month





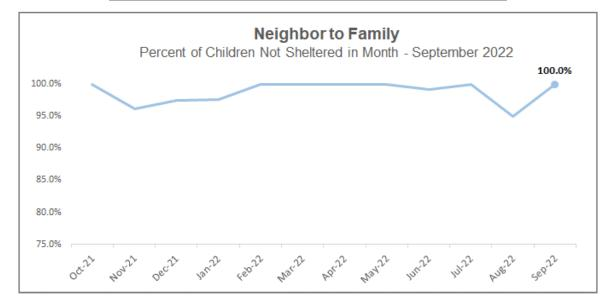


Neighbor to Family – Weekly & Monthly Census 22-23 Fiscal Year to Month - Percentage of Children Not Sheltered: **97.4%**

"Family Care Manager has been fantastic."

- NTF Parent Satisfaction Survey- Q: What we are doing well?

-	Neighbor To Family - Weekly Census Numbers Weekly Data 11/08/22 through 11/14/22									
Referral Type	Number of Families	Number of Children								
CPI - Safety Management	1	8								
CPI - Family Support	19	53								
Specialized - Family Support	7	15								
Prevention - Comm. Referral	26	54								
Special Conditions Report	5	18								
Nurturing Parenting	14	17								
NTF - Total Services	72	165								



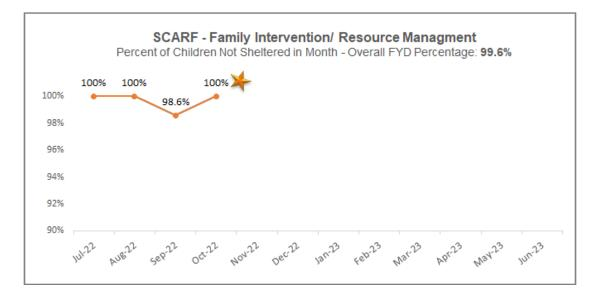


SCARF – Family Intervention and Resource Management (FIRM)

Performance and Rate of Diversion - Fiscal Year to Date: October 2022

	SCARF - FY 21-22 Census Numbers Fiscal Year to Date Report - October 2022									
Referral Type	Number of Families	Number of Children								
Legal Referrals	55	92								
Non-Legal Referrals	267	582								
Active Families as of Date	142	306								
Discharged Diversion	179	367								
Sheltered / Closed	1	1								
SCARF - Total FYD Services	322	674								

	SCARF - Rate of Diversion by Service Center Month Performance - October 2022										
Service Center	Number of Referrals Legal Aid MH TCM Families Rate Diversions Referrals Sheltered Diversions										
Bartow	20	5	0	0	100.0%						
Lake Wales - Highlands	29	3	0	0	100.0%						
Lakeland	41	8	0	0	100.0%						
SCARF - Total	90	16	0	0	100.0%						

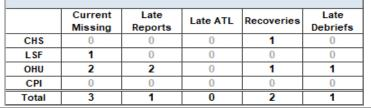


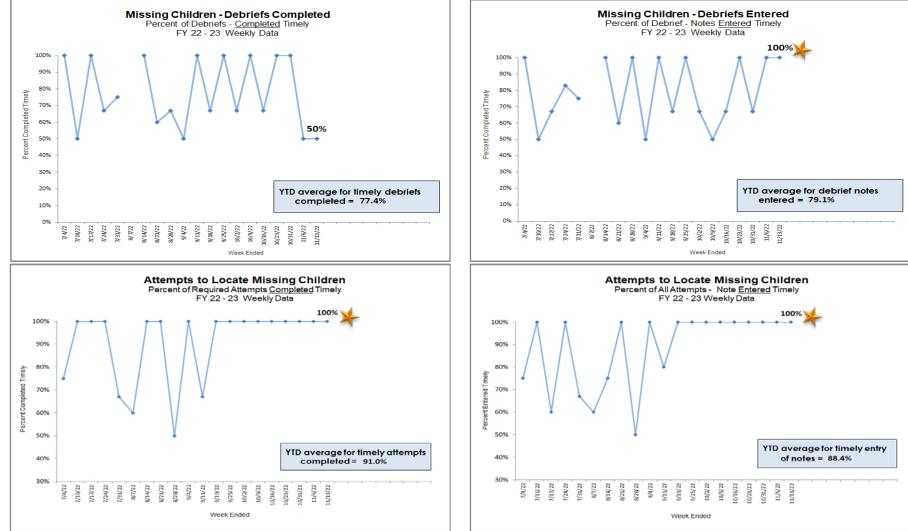


Missing Children

HFC – DCF Circuit 10 Missing Youth Data as of Reporting Date

Weekly Data - Week ending 11/13/2022

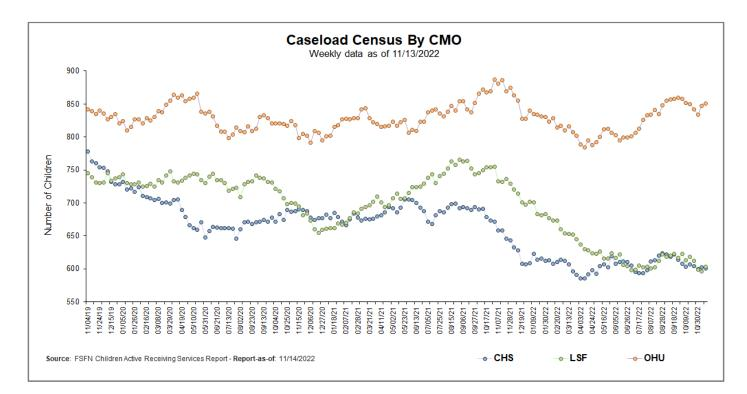




Caseload Census Information

CBC Services Weekly Caseloads By CMO

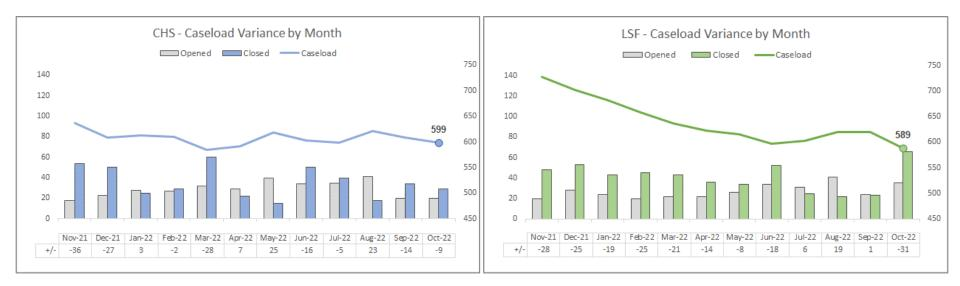
Number of Children by CMO Last 6 Reporting Periods										
Agency	10/9/2022	10/16/2022	10/23/2022	10/30/2022	11/6/2022	11/13/2022				
СНЅ	603	607	604	600	602	<mark>601</mark>				
LSF	613	618	612	599	596	603				
они	852	850	842	834	847	851				
HFC Total	2068	2075	2058	2033	2045	2055				

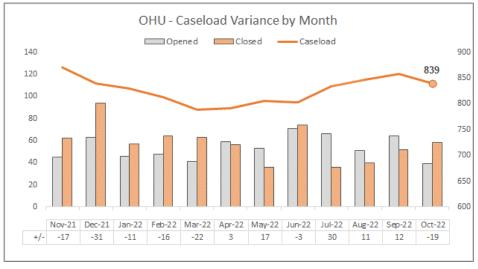




Caseload Variance by Month

Number of Children Opening -vs- Closing to Services during Month (as of 10/31/22)





Source: FSFN Children Active Receiving Services Report - Report-as-of: 11/01/2022



Caseload Census by Case Manager and Organization Data as of 11/13/2022

Caseload of 1 - 5 Children								
смо	#							
OHU	Meinke, Danielle	3						
LSF	Williams, Carlise	3						
CHS	Nieves, Carlos	1						
OHU	Mendez, Natalie	1						
OHU	Newton, Kimberly	1						
LSF	Peralta, Joshua	1						

Caseload of 6 - 15 Children						
смо	Case Workers	#				
CHS	Harris, Tequila	15				
LSF	Londono, Reina	15				
LSF	Dawson, Octavia	14				
CHS	Sackey, Rashayla	14				
CHS	Mcbride, Hannah	14				
LSF	Taylor, Patience	13				
OHU	Metelus, Getro	13				
CHS	Dawes, Dominique	13				
LSF	Evans, Mikayla	13				
LSF	Burciaga, Cristina	13				
OHU	Claffey, Alexandra	11				
LSF	Wilkins, Shequanna	11				
OHU	Findley, Angela	10				
CHS	Telleria, Jelitza	9				
LSF	Nail, Demetria	9				
CHS	Saimplice, Sherby	9				
CHS	Whiting, Kari	9				
LSF	Bon-Fiol, Nikol	9				
LSF	Ellis, Darren	8				
OHU	Howe, Danielle	8				
CHS	Denmark, Sandi	7				
OHU	Colon, Lisette	7				
LSF	Tordzro, Belinda	7				
CHS	Campbell, Elaine	7				
OHU	Willis, Markeisha	6				

Caseload of 16 - 24 Children							
смо	Case Workers	#					
OHU	Violette, Patricia	24					
OHU	Thompson, Wyshana	23					
OHU	Nettles, Markisha	22					
CHS	Austin, Aiyana	22					
OHU	Pizarro, Frances	22					
LSF	Renfro, Andrew	21					
CHS	Dyer, Charlsey	21					
LSF	Bannon, Clervia	21					
OHU	Daniel, Peyton	20					
OHU	Dedrick, Dawn	20					
OHU	Cuevas, Rubita	20					
OHU	Brutus, Marie	20					
LSF	Cruz, Veronica	20					
OHU	Bailon, Margarita	19					
OHU	Mullis, Felicia	19					
LSF	Hettmansperger, Katelin	19					
LSF	Pamphile, Emmanuella	19					
OHU	Weathersby, Donald	18					
OHU	Santos, Frances	18					
OHU	Cole, Julianna	18					
OHU	Willix, Amensha	18					
LSF	Ramnaugh, Shan	17					
OHU	Nizamoff, Tori	17					

Caseload of 25 - 29 Children					
смо	Case Workers	#			
OHU	Bello, Bianca	29			
LSF	Pierce, Pamela	29			
OHU	Wall, Tasha	29			
LSF	Bickel, Sherry	28			
LSF	Lynch, Rodina	28			
OHU	Kohn, Ludessa	27			
LSF	Coleman, Tangela	27			
OHU	Kinney, Deborah	27			
LSF	Louis, Rachelle	27			
LSF	Boatwright, Tamora	26			
OHU	Cleveland, Tammy	25			
CHS	Miller, Melissa	25			
LSF	Davis, Katelyn	25			
OHU	Mccoy, Ariana	25			
OHU	Southall, Akeva	25			
LSF	Lott, Carla	25			
LSF	Willingham, Jadashia	25			

Caseload of 30+ Children						
СМО	Case Workers	#				
OHU*	Villegas, Anna	47				
OHU*	Simmons, Shannon	44				
CHS	Luebke, Nicole	42				
OHU*	Smith, Lorie	42				
CHS	Fort, Angela	41				
CHS	Luskey, Taylor	41				
OHU*	Gonzalez, Jesus	41				
CHS	Palmieri, Nicole	40				
OHU*	Fuentes, Norma	39				
OHU*	Washington, Woodrica	38				
CHS	Williamson, Abigail	38				
CHS	Bain, Claire	37				
LSF	Lucas, Winola	37				
CHS	Hiers, Katherine	36				
CHS	Mcphail, Allissa	35				
CHS	Sisk, Sarah	31				
LSF	Morris, Alundrea	31				
LSF	Mcnulty, Andriea	30				
CHS	Anglin, Latoya	30				

Transition Age Youth - Young Adults						
смо	#					
CHS	Nieves, Carlos	22				
LSF	Peralta, Joshua	21				
OHU	OHU Vazquez, Roger					
OHU	Sandbrook, Mary	4				
CHS	Humber, John	2				

Unit	Unit Supervisors Carrying Cases						
смо	CMO Case Workers						
CHS	Owens, Sheltanya	8					
CHS	Cortes, Jennifer	8					
OHU	OHU Newton, Kimberly						
CHS	Mccalebb, Phalan	4					
OHU	OHU Lopes, Alannah						
OHU	Shackleford, India	2					
CHS	CHS Butler, Haveria						
LSF	LSF O'Connor, Michelle						
OHU	Beach-Solmo, Amber	1					

Adoption Specialist (Non-ICPC Cases)						
CMO Case Workers #						
OHU	OHU Mendez, Natalie					
LSF	LSF Collins, Sara					
LSF	4					

FTC Facilitators Carrying Cases							
CMO Case Workers #							
CHS	Cruz, Cheyleen	10					
CHS	· · · · · · · · · · · · · · · · ·						

*These OHU case managers contain caseloads that are over 60% OCS cases. On average an OCS case compares to 1.54 regular cases (i.e., 20 OCS cases approx. equals 13 regular cases).

All CHS case managers are supported by Case-Aim support. On average a Case-Aim supported case compares to 1.33 regular cases (i.e., 20 cases with Case-Aim approx. equals 15 cases without Case-Aim support).

Caseload Census Information

Case Manager Caseload Breakdown by Agency – Data as of 11/13/2022

Count of Case Managers Within a Caseload Range									
СМО	1-5 Children in Caseload	6-15 Children in Caseload	16-24 Children in Caseload	25-29 Children in Caseload	30+ Children in Caseload	Total Case Managers*	Avg # of Children per CM		СМ
CHS	1	9	2	1	10	23	26.1		CH
LSF	2	10	6	9	3	30	20.1		LS
OHU	3	6	15	7	6	37	23.0		OH
# of CMs	6	25	23	17	19	90	22.8		HF

Percent of Case Managers That Are at or Under the National Caseload Standard of 15									
CMO # Case # with Caseload Percent at 15 Managers at 15 or lower or lower									
CHS	23	10	43.5%						
LSF	30	12	40.0%						
OHU 37 9 24.3%									
HFC	90	31	34.4%						

* Data Excludes Unit Supervisors, Non-ICPC Adoption, FTC Facilitators, IL CMs & Resigned CMs Count

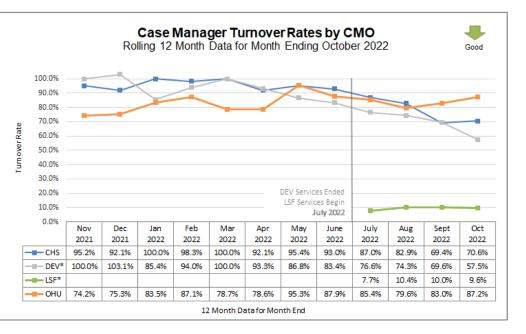
Case Management Organization Turnover

12 Month Case Manager Turnover Rates by Agency

Employee Turnover Rates By CMO 12 Month Data for Month Ended October 2022							
СМО	CMO Case Manager Case Manager Supervisor						
CHS	70.6%	53.3%					
DEV*	57.5%	38.1%					
LSF*	9.6%	9.1%					
OHU	87.2%	73.7%					

7/2/22 - Transition from Devereux to Lutheran Services Florida; the 12months required for a "Rolling Year Total" has been split between agencies:

- DEV: Nov-21 to Jun-22 (8 months)
- LSF: Jul-22 to Oct-22 (4 months)





Healthcare Information

Data Entered Into FSFN for Children in Out-of-Home Care

	Health Information in FSFN for Children in OHC as of 11/13/22							Health Inf	formation in F	SFN as of 11/13	3/22
Agency	# of Children in OHC	% With a Medical Record in FSFN	% With Medical Service in last 12 Months	% With Dental Service in Last 7 months	% with Immunizations Up to Date	Overall Performance	Agency	# of Missing Medical Records	# of Medical Appointments Needing Update	# of Dental Appointments Needing Update	# of Immunization Needing Update
CHS	429	100.0%	98.6%	94.2%	97.4%	96.8%	CHS	0	6	16	11
LSF	422	100.0%	99.1%	90.5%	97.9%	95.8%	LSF	0	4	26	9
OHU	397	100.0%	97.2%	<mark>93.4%</mark>	9 5.7%	95.5%	OHU	0	11	17	17
HFC	1248	100.0%	98.3%	92.7%	97.0%	96.0%	Total	0	21	59	37
Source:	FSFN report "H	ealthcare Servic	e Information for Chi	ildren in Out-of-hom	e Care Daily Listing	- OCWDRU"	Source	e: "Healthcare S	ervice Information f	or OHC - Daily Listin	g - OCWDRU"

Scorecard Measures 9 & 10 - Children Receiving Healthcare Services

SM 9 - Percent of children in out-of-home care who have received medical services in the last 12 months – **Target = 95.0%** SM 10 - Percent of children in out-of-home care who have received dental services in the last 7 months – **Target = 95.0%**

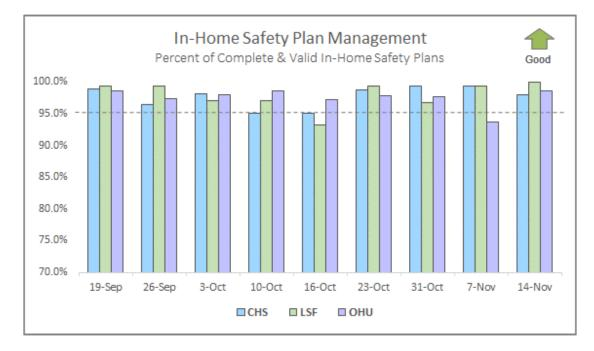
	Scorecard Measure #9 - 12/31/22 (snapshot) Children Receiving Medical Services Within Last 12 Mths FY 22-23 - <u>2nd Qtr</u> as of 11/13/22				corecard Measure # ren Receiving Dental FY 22-23 - <u>2nd</u>		
Agency	Appointment within last 12 mths	Total Children out-of-home care	Percent Medical Services Received	Agency	Appointment within last 7 mths	Total Children out-of-home care	Percent Dental Services Received
CHS	423	429	98.6% 🎽	CHS	261	277	94.2%
LSF	418	422	99.1% 🎽	LSF	248	274	90.5%
OHU	386	397	97.2% 🎽	OHU	241	258	93.4%
Total	1227	1248	98.3%	Total	750	809	92.7%



In-Home Safety Plan Management

Percent of Completed In-Home Safety Plans under 180 Effective Days – Target: 95.0%

Perc	In-Home Safety Plan Management Percent of <u>Completed</u> In-Home Safety Plans under 180 <u>Effective</u> Days						
Agency	Agency No -or- Expired Safety Plans Complete & Valid Safety Plans Total Required Safety Plans Percentage Complete						
CHS	3	147	150	98.0% 🎽			
LSF	0	154	154	100.0% 🎽			
OHU	OHU 2 145 147 98.6% 🧩						
HFC Total*	5	446	451	98.89%			



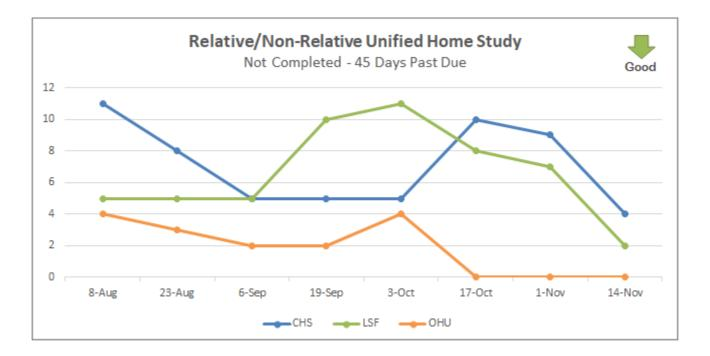
Source: FSFN Report "Case Management Safety Management Listing", Report-as-of: 11/14/22



Unified Home Studies – Approval Status

Cases with a Pending or No UHS – 45+ Days Past Due; Data-as-of: 11/14/22

Relative / Non-Relative Unified Home Study Approval Status 45 Days since Case Transfer - Past Due						
Agency	# of UHS	Status - Pending	Status - No UHS			
CHS	4	2	2			
LSF	2	0	2			
OHU	0 🎽	0	0			
Total	6	2	4			





	Placement Exceptions by Number of Weeks on List Data-as-of: 11/14/22			Placement Exceptions Totaled By Agency Last 6 Reporting Periods							
Agency	Greater than 2 weeks	1 - 2 weeks	Less than 1 week	Grand Total	Agency	10/9/2022	10/16/2022	10/24/2022	10/30/2022	11/6/2022	11/14/2022
CHS				0	СНЅ	0	0	0	0	0	0
LSF				0	LSF	0	0	0	3	0	0
OHU				0	они	0	0	0	0	0	0
CPI	10	19	16	45	CPI	23	19	33	34	36	45
NTF				0	NTF	0	0	0	0	0	0
SCARF				0	SCARF	0	0	0	0	0	0
Total	10	19	16	45	Total	23	19	33	37	36	45

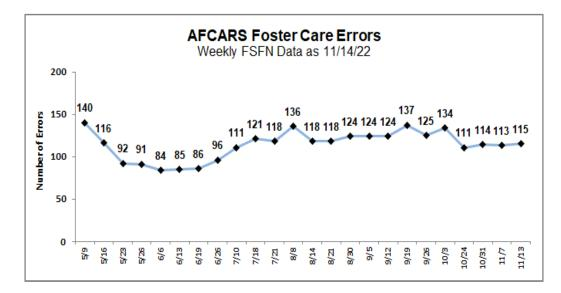
Child Placement Agreement – Current Errors

	Child Placement Agreement Errors Data as of 11/15/2022						
Agency	Agency New CPA Needed Need to Upload Signed Agreement Need Supervisor Approval Need to Close CPA Total						
CHS		1	4		5		
LSF		2	2		4		
OHU	OHU 0 🎽						
Total	0	3	6	0	9		



Data Exceptions: AFCARS

Data for Reporting Period: 04/01/22 – 09/30/22



	AFCARS Foster Care Report							
Agency	Child Info	Provider	Legal	Mother Married	Transition Errors	Cannot Correct	Total	
CHS			3		29	7	39	
LSF					32	7	39	
OHU					28	9	37	
CPI							0	
Total	0	0	3	0	89	23	115	
Source : FSF	Source : FSFN AFCARS Foster Error Report & OCWRDU Rpt-as-of: 11/15/22							



Family Functioning Assessment – Methodology Cases

Timeliness of FFA "Approval" on Methodology Cases, Data-as-of: 11/13/22

	FFA-Ongoing Approval & Case Transfer Staffing Date Clean-up Report Compliance tracking for cases entering care with a methodology requirement					
Agency	Agency Not Approved (30+ days) New Child CTS (w/ active Approval) New FFA-O Needed (w/ prior Approval) Incorrect Approval (w/ active Approval)					
CHS			1			
LSF			2			
OHU	OHU					
HFC TOTAL	0	0	3	0		

CMO Contract Measure 11 – 1st Quarter

Perce	Percent of Active Methodology Cases with an Approved FFA-O Data as of 11/13/22					
Agency	Not Approved	Approved	Grand Total	Percent Approved		
CHS	3	309	312	99.0%		
LSF	14	293	307	95.4%		
OHU	9	249	258	96.5%		
HFC Total	26	851	877	97.0%		

 Percentage of Family Functioning Assessments Approved within 30 days of Case Transfer Staffing 2nd Quarter-to-Date as of 11/13/22

 Agency
 Timely (< 30 Days)</th>
 FFA Approvals (2nd Qtr)
 Completed Timely

 CUIS
 22
 22
 100 0%

HFC TOTAL	52	54	96.3%
OHU	14	15	93.3%
LSF	15	16	93.8%
CHS	23	23	100.0% 🎽

FY 22-23 Target = 95% or higher





Resource News Flash | November 2022

AWARENESS FOR NOVEMBER

November: National Adoption Month

19#-27# - Fall Break

11th, 24th – Veterans Day, Thanksgiving Day

HEALTH RESOURCES

For more COVID information specific to Florida, go to floridahealthcovid19.gov

> Call Center is available 24/7 (866) 779-6121 or email <u>COVID-19@flhealth.gov</u>.

For more vaccine information go to https://floridahealthcovid19.gov/covid-19vaccines-in-florida/

SAFETY RESOURCES

Internet Safety and Tips

- <u>SmartSocial.com Digital</u> <u>Citizenship programs</u>
- Information, Advice and Support to
 <u>Keep Children Safe Online</u>
 (internetmatters.org)
- <u>NetSmartz Home (missingkids.org)</u>

Safe Sleep

https://www.ounce.org/safe_sleep.h tml

> Swim Safety Tips mcusercontent.com

COMMUNITY RESOURCES

United Way's 211

Call 211 Getting free confidential help for needs such as food, housing, employment, utilities, mental health and much more is just a text, call, or click away.

Echo Ministries

Help provide tangible needs to children in foster, adoptive, relative and nonrelative care.

To Donate: ECHO Distribution Center every Wednesday between 9am to noon at 3625 Century Blvd Unit 1A, Lakeland, FL.

ECHO Ministries Florida- Foster Care Ministry- Central FL & Beyond

Find Help (Previously Aunt Bertha)

https://www.findhelp.org/

Find local resources for food, health, housing, employment programs & other community resources in seconds.

Circuit 10 Children's Mental & Behavioral Health Resources

https://sites.google.com/view/floridac10 mhbhresources/home

On this site you will find:

- Heartland for Children's Parent Portal
- MyFloridaMyFamily Community Services
- Florida Mobile Response Team- 24/7 Crisis Assistance
- Florida Statewide Medicaid Managed Care
- Florida Association of Christian Child Caring Agencies
- Florida Network Short-term Residential Programs
- Center for Autism Related Disabilities (CARD)
- National Alliance on Mental Illness
- Post Adoption Support
- Zebra Coalition
- Central FL Behavioral Health Network
- Hope Florida A Pathway to Prosperity

Food Distribution Schedule

Polk, Highlands and Hardee Counties Food Distribution Sites <u>https://uwcf.org/initiatives/endhunger/sch</u> edule/

Healthy Families Florida

Family support and coaching program that helps parents provide the safe and stable environments children need for healthy growth and development.

<u>Healthy Families Florida - Find a Local Project</u> (healthyfamiliesfla.org)

Domestic Violence Services

Peace River Center's Domestic Violence Program provides free, confidential services for individuals affected by domestic violence, sexual assault and human trafficking crimes, their family members and friends in Polk, Hardee and Highlands counties. 24-Hour Domestic Violence Crisis Lines

Hardee/Highlands 863.386.1167 Polk 863.413.2700

Victim Services Office Line 863.413.2708

Victim Services Office - Polk

County1860 South Crystal Lake Drive, Lakeland, FL 33801

Victim Services Office – Hardee/Highlands Counties

1570 Lakeview Drive, Sebring, FL 33870

HFC EVENTS

Rudolph Round-Up

- Host a toy drive

- Make a Monetary Donation

- Purchase from Rudolph Toy Registry

https://heartlandforchildren.org/rudolph

HFC's "Let's Talk About it" Podcast

where we provide education and resources for family matters in Polk, Highlands and Hardee Counties <u>Apple Podcasts</u> / <u>Anchor</u> / <u>Spotify</u> / <u>YouTube</u>

Resource News Flash | November 2022

POLK COUNTY

Pace Center for Girls

Mission: Pace provides girls and young women an opportunity for a better future through education, counseling, training and advocacy. Currently Accepting Student Application:

Contact: <u>Jesilynn.Pfeffer@pacecenter.org</u> (863) 688-5596 Ext. 5516

Lakeland Mom: Kids Activities & Things to Do in Lakeland, FL

Florida Children Museum 400 Bonnet Springs Blvd. Lakeland, FL 33815 Contact: (863) 687-3869

https://explorefcm.org

Carol Jenkin Barnett United Way Resource Center - Ages 0-5 (Previously Family Fundamentals)

Offers weekly classes for children from infants through age 5 where parents and children will learn and socialize as they participate in fun, stimulating, developmental activities. These classes are FREE and a great opportunity to meet other moms and caregivers.

400 Bonnet Springs Blvd. Lakeland, FL 33815 <u>Children's Resource Center - United Way of Central</u> <u>Florida (uwcf.org)</u>

HIGHLANDS COUNTY

Champion for Children

Provides child abuse and neglect prevention programs and early-intervention services to children and families in Highlands County.

419 East Center Avenue Sebring, FL 33870 Office: (863) 382-2905 https://www.championforchildren.org/

Children's Museum of the Highlands

Hands on Learning for Ages 1-12 Cost: \$8/per person (ages 1+) for all day play. 219 N Ridgewood Dr. Sebring, Florida (863) 451-5385 (contact museum for updated hours)

HARDEE COUNTY

Hardee Help Center

A Christ-centered community service organization bringing hope & healing to Hardee County families in difficult seasons of life. 713 E Bay Street Wauchula, FL 33873 <u>info@hardeehelpcenter.com</u> Tel: 863-773-0034

Visit Hardee

Website for upcoming events, community Updates and resources Events — VISIT HARDEE



For additional resources and county events, check out our most recent Parent's Corner Newsletter.





Community Based Care Lead Agency Map

03

14

ŝ

02

Leon

Waltor

	LEGEND							
Ci	rcuit	Region	Counties	Lead Agency				
	1		Escambia, Okaloosa, Santa Rosa, Walton	Families First Network				
	2	Northwest	Franklin, Gadsden, Jefferson, Leon, Liberty, Wakulla	Big Bend CBC, Inc.				
	14		Bay, Calhoun, Gulf, Holmes, Jackson, Washington	Big Bend CBC, Inc.				
	3		Columbia, Dixie, Hamilton, Lafayette, Madison, Suwannee, Taylor	Partnership for Strong Families				
	4		Clay	Kids First of Florida, Inc.				
	4	Northeast	Duval, Nassau	Family Support Services of North Florida, Inc.				
	7	Northeast	St. Johns	St. Johns County Board of Commissioners				
	7		Flagler, Putnam, Volusia	Community Partnership for Children, Inc.				
	8		Alachua, Baker, Bradford, Gilchrist, Levy, Union	Partnership for Strong Families				
	5		Citrus, Hernando, Lake, Marion, Sumter	Kids Central, Inc.				
	9		Orange, Osceola	Embrace Families				
	10	Central	Hardee, Highlands, Polk	Heartland For Children				
	18		Seminole	Embrace Families				
	18		Brevard	Brevard Family Partnerships				
	6		Pasco, Pinellas	Family Support Services of SunCoast				
	12	SunCoast	DeSoto, Manatee, Sarasota	Safe Children Coalition				
	13	Canoodst	Hilsborough	Children's Network of Hillsborough				
	20		Charlotte, Collier, Glades, Hendry, Lee	Children's Network of Southwest Florida				
	15		Palm Beach	ChildNet, Inc.				
	17	Southeast	Broward	ChildNet, Inc.				
	19		Indian River, Martin, Okeechobee, St. Lucie	Communities Connected for Kids				
	11	Southern	Miami-Dade	Citrus Family Care Network				
	16	Soutiern	Monroe	Citrus Family Care Network				

Santa Rosa

